## TOURIST TRIPS AND TOURISM-RELATED EXPENDITURE OF THE POPULATION IN THE FIRST QUARTER OF 2023 (PRELIMINARY DATA)

In the first quarter of 2023, 1 010.8 thousand Bulgarian residents<sup>1</sup> made tourist trips<sup>2</sup>. The majority of them - 82.2% travelled only in the country, 15.4% - only abroad and 2.4% - both in the country and abroad. Compared to the same quarter of 2022, the total number of travelled persons aged 15 and over increased by 43.7%.

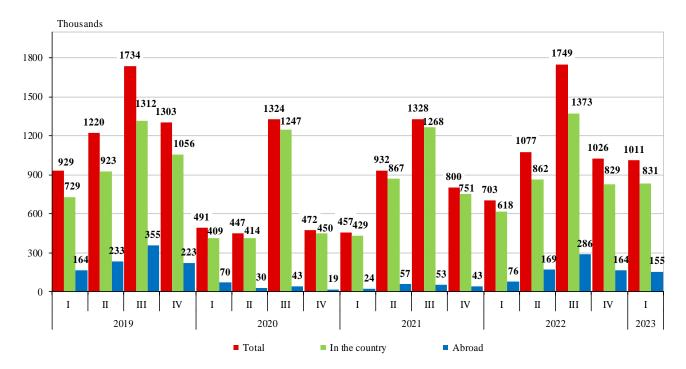


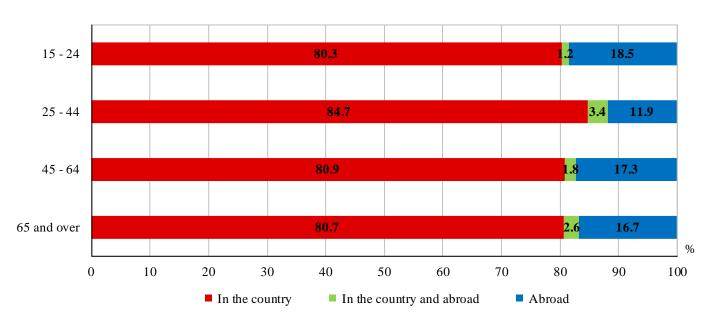
Figure 1. Travelled persons aged 15 and over by quarters

In the first quarter of 2023, most Bulgarian citizens who travelled were aged 25 - 44 years - 380.4 thousand, or 37.6% of all travellers. The share of trips in the country dominated in all age groups, the highest (84.7%) being the share among persons aged 25 - 44. The share of residents aged 15 - 24 who travelled abroad was 18.5% of the total travellers in this group and the highest compared to the other age groups (Figure 2).

<sup>&</sup>lt;sup>1</sup> The objects of the survey are the residents of 15 years of age and over.

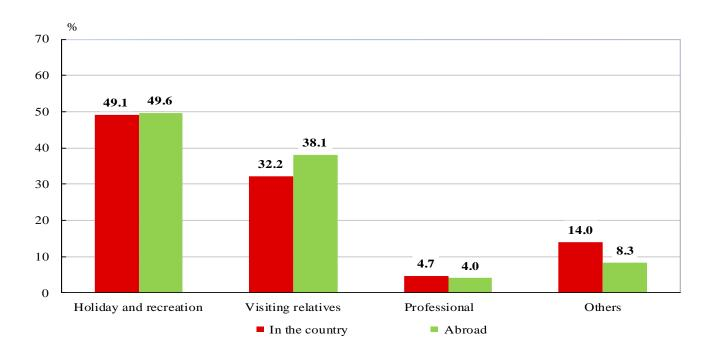
<sup>&</sup>lt;sup>2</sup> Includes trips with private and professional purposes.

Figure 2. Travelled persons aged 15 and over by age groups in the first quarter of 2023



The majority of tourist trips of persons aged 15 and over in the country (49.1%) and abroad (49.6%) were with 'holiday and recreation' purpose.

Figure 3. Structure of the tourist trips by purposes in the country and abroad in the first quarter of 2023



In the first quarter of 2023, 1 253.1 thousand, or 89.4% of the total number of private tourist trips, were registered as independent. The relative share of independent trips without booking was 92.6% in the country and 68.6% abroad.

Total 10.6 89.4 92.6 In the country Abroad 31.4 68.6 % 80 10 70 90 0 20 30 40 50 60 100

Figure 4. Tourist trips with private purpose by organization of the trip in the first quarter of 2023

In the expenditure structure by type, with the highest relative share on domestic trips was the expenditure on food - 33.7%, whereas on outbound trips was on transport - 31.9%.

Independently

■ Touroperator or travel agency

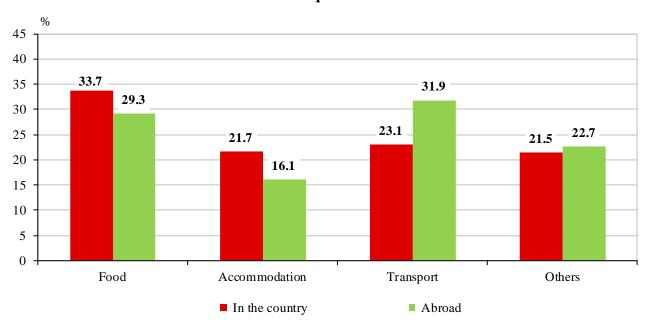


Figure 5. Structure of the expenditure on domestic and outbound tourist trips in the first quarter of 2023

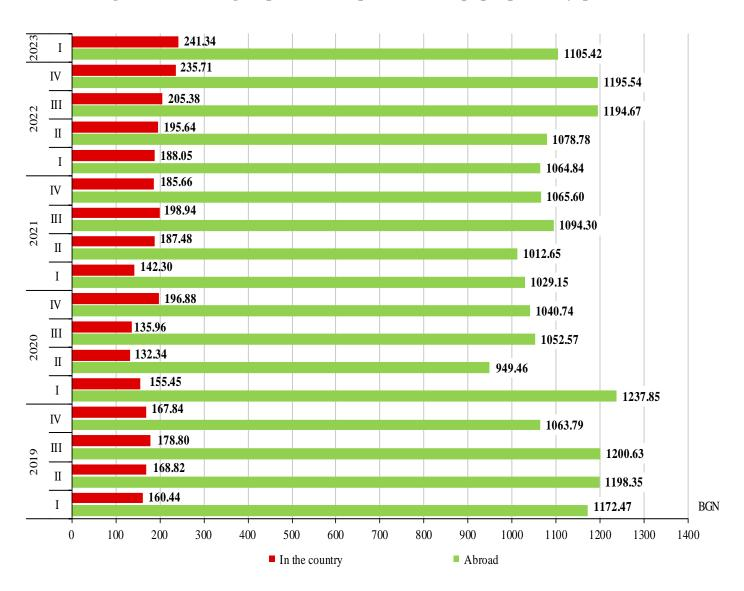
In the first quarter of 2023, a person aged 15 and over spent 210.45 BGN on average for a private trip in the country and 707.86 BGN abroad.

2023 210.45 I 707.86 232.60 IV 663.40 407.23 III 822.68 200.27 II 738.51 198.26 Ι 684.85 208.83 IV 625.72 385.94 III2021 693.50 193.86 II597.17 151.91 I 513.18 162.67 IV 554.33 308.80 III786.20 176.46 II497.95 151.75 I 674.37 172.07 IV 545.65 398.56 III2019 661.07 198.34 II658.74 195.68 I 556.10 **BGN** 0 100 200 300 400 500 600 700 800 900 ■ In the country Abroad

Figure 6. The average expenditure on private trips per person by quarters

At the same time, the average expenditure per person on a professional trip was 241.34 BGN in the country and 1 105.42 BGN abroad.

Figure 7. The average expenditure on professional trips per person by quarters





## **Methodological notes**

Since 2012, the survey of the tourist trips and tourism-related expenditure of the population has been carried out in compliance with Regulation 692/2011 of the European Parliament and of the Council concerning European statistics on tourism and Commission implementing Regulation 1051/2011 implementing Regulation 692/2011 of the European Parliament and of the Council concerning European statistics on tourism, as regards the structure of the quality reports and the transmission of the data.

The survey is representative and is conducted on the basis of a households' sample in the country. The objects of the survey are residents aged 15 and older in Bulgaria. All persons aged 15 and older, members of the selected households are interviewed. For the estimation of the survey's results, current demographic data on the total population aged 15 and older by place of residence (urban/rural), sex and age groups as of the end of 2022 are used.

**Tourist trips -** every private or professional trip taken by people outside of the place where they live for a period no longer than one year, with a main purpose different from any activity for payment.

The tourist trips can be as follows:

**Private -** holidays, cultural visits and sport events, medical treatment, education, religious activities, visits of relatives and friends, and others.

**Professional -** business trips and deals, participation in conferences, congresses and seminars, and others.

A visitor is a traveller, taking a trip to a main destination outside his/her usual environment for no longer than one year, whose main purpose is not doing any activities for payment. People travelling daily or weekly for work, study, shopping, visiting a physician and others are excluded from the definition of a visitor.

The usual environment of a person includes places located near his/her home as well as frequently visited places. It has two aspects - the vicinity and the frequency of the visits. Places located close to the place of residence of a person are part of the usual environment, even if they are rarely visited. For example, even if the place where the villa or vacation house is located is near to home, but is rarely visited, it is part of the usual environment of a person.