



TRIPS OF BULGARIAN RESIDENTS ABROAD AND ARRIVALS OF VISITORS FROM ABROAD TO BULGARIA IN AUGUST 2015

In August 2015, **the number of the trips of Bulgarian residents abroad** was 512.0 thousand (Annex, Table 1) or by 11.3% above the registered in August 2014 (Figure 1). In comparison with the same month of the previous year an increase was observed in the total number of the trips of Bulgarians to: Turkey - by 35.2%, Greece - by 23.3%, Italy - by 8.9%, Romania - by 8.8%, Germany - by 8.6%, Austria - by 7.6%, France - by 5.1%, Spain - by 2.6%, and etc. At the same time a decrease was observed in the total number of the trips of Bulgarians to: Russian Federation - by 31.7%, Serbia - by 22.4%, the United Kingdom - by 7.2%, Former Yugoslav Republic of Macedonia - by 6.8%, and etc.

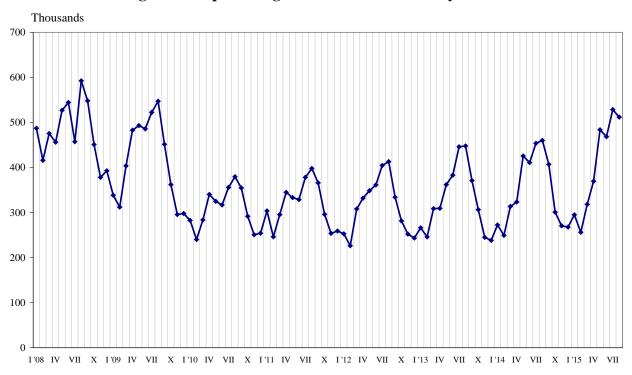


Figure 1. Trips of Bulgarian residents abroad by months

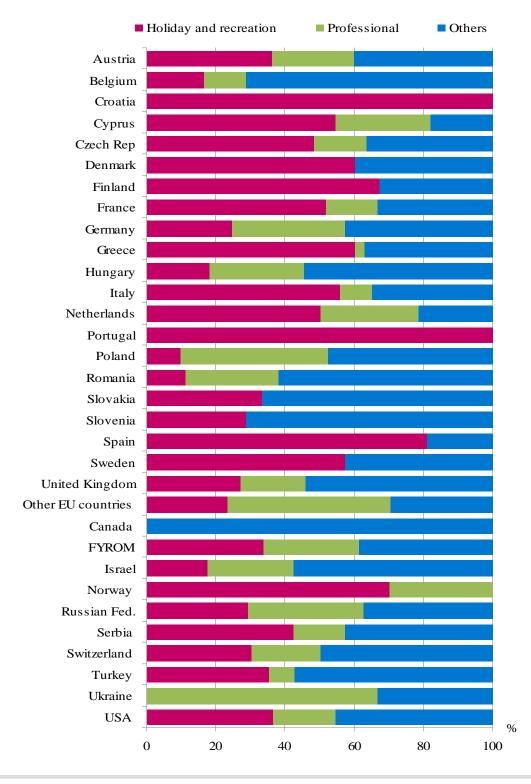
The trips with other purposes (as a guest, education and visit the cultural and sport events) in August 2015 composed the greatest share of the total number of trips of Bulgarian residents abroad - 44.2%, followed by the trips with holiday and recreation purposes - 41.9%, and with professional purpose - 13.9%. In comparison with August 2014 an increase was registered in the trips with other purposes - by 22.4%, and with holiday and recreation purposes - by 13.0%, while the trips with professional purpose decreased - by 16.8%.

In August 2015, the trips with other purposes formed 61.9% of all trips to Romania and 57.3% to Turkey. The trips with professional purpose to Germany were 32.6%, as these to Spain and Greece with holiday and recreation purposes were 81.0% and 60.0% respectively of all trips of Bulgarian residents to these countries (Figure 2).





Figure 2. Structure of the trips of Bulgarian residents abroad by purpose of visit and country of destination in August 2015







In August 2015, the number of arrivals of visitors from abroad to Bulgaria was 1 729.6 thousand (Annex, Table 2) or by 2.3% above the level of August 2014 (Figure 3). An increase was registered in the trips with other purposes - by 6.4% and with holiday and recreation purpose - by 0.4%, while these with professional purpose decreased by 3.4%.

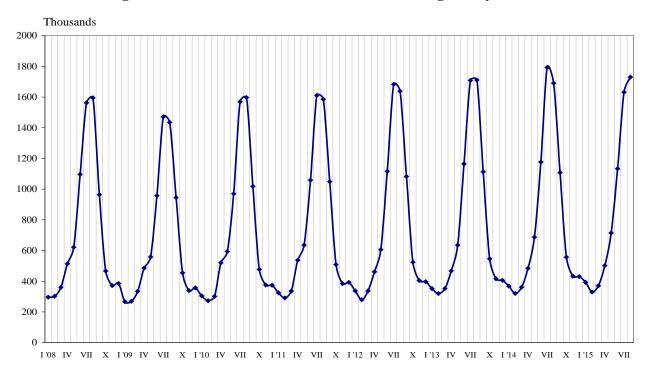


Figure 3. Arrivals of visitors from abroad to Bulgaria by months

The share of visits of EU citizens was 57.8% of the total number of foreigners' visits to Bulgaria in August 2015 or by 0.9% less in comparison with the same month of the previous year. A decrease was registered in the visits of the citizens of Slovakia - by 32.4%, Greece - by 19.9%, Czech Republic - by 16.6%, Spain - by 13.3%, and etc. At the same time increased the visits from Hungary - by 17.0%, Poland - by 9.1%, France - by 8.6%, Romania - by 6.9%, the United Kingdom - by 6.9%, Belgium - by 5.0%, Germany - by 4.9%, Austria - by 3.8%, and etc.

The visits of foreigners in the group 'Other European countries' increased by 6.7%, as the highest growth was observed in the visits of citizens of Turkey - by 31.5%.

In August 2015, the predominant share of the visits with holiday and recreation purpose was 54.0%, followed by trips with others purposes (including as guest and passing transit) - 38.6% and with professional purpose - 7.4%.

The visits with holiday and recreation purposes formed 98.2% of the arrivals from Israel and 90.8% - from Russian Federation. The visits with professional purpose were 40.9% of the arrivals from Slovenia, as with other purposes were 86.2% of all arrivals from Greece and 77.8% - from Turkey (Figure 4).

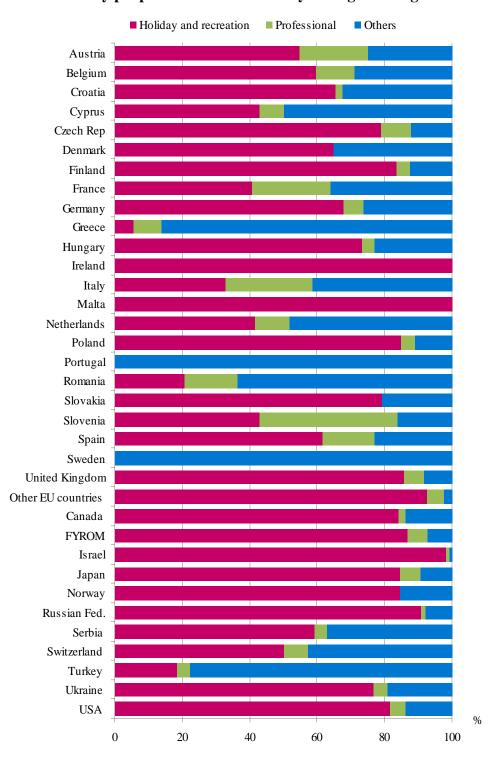
_

¹Group 'Other European countries' includes countries in Europe outside EU.





Figure 4. Structure of the arrivals of visitors to Bulgaria from abroad by purpose of visit and country of origin in August 2015







Methodological notes

The definitions recommended by the World Tourist Organization and the Methodological manual for tourism by Eurostat are applied by the National Statistical Institute.

In accordance with these definitions **an international tourist** is any person who travels to a country other than his/her permanent residence for at least 24 hours but no more than one year and whose main purpose is not doing any activity for payment.

The purposes of visiting a country are the following:

- Excursion, holiday or entertainment (visits to cultural or historical landmarks, sport events and other);
- Visiting friends and relatives;
- Professional purposes (business trips, participation in conferences, congresses, concluding deals, etc.);
- Other (education, medical treatment, etc.) purposes.

Statistical data on the trips of Bulgarian citizens travelling abroad and visits by foreigners to Bulgaria are obtained on the basis of monthly information received from the Ministry of Interior and sample survey of the National Statistical Institute among Bulgarian and foreign citizens passing through border check points.

Data on the number of the trips of the citizens of the European Union are estimated on the basis of the information obtained from the Ministry of Interior and the airport authorities. Data on the number of citizens from 'third countries' are obtained directly from the Ministry of Interior.

Data on the purposes of the trips are obtained on the basis of the NSI's regular monthly sample survey of passing Bulgarian and foreign citizens through the border check points.





USA

Rest of the world

Annex
Table 1
Trips of Bulgarian residents abroad by purposes of visit
and country of destination in August 2015

4114 00 41171					
Country of destination	TD 4.1	Purpose of visit			
	Total	Holiday and recreation	Professional	Others	
Total	512004	214473	71059	226472	
EU	310711	143853	38880	127978	
Austria	17479	6310	4126	7043	
Belgium	5243	859	639	3745	
Croatia	1156	1156	-	-	
Cyprus	1092	596	298	198	
Czech Republic	8637	4158	1329	3150	
Denmark	2491	1495	1327	996	
Finland	67	45	_	22	
France	12282	6367	1819	4096	
Germany	25001	6180	8146	10675	
Greece	135760	81456	4073	50231	
Hungary	4189	762	1142	2285	
Ireland	-	-	-	-	
Italy	16365	9107	1565	5693	
Malta	-	-	-	-	
Netherlands	4888	2444	1397	1047	
Poland	2817	268	1207	1342	
Portugal	908	908	1207	1312	
Romania	38579	4319	10364	23896	
Slovakia	1749	583	10304	1166	
Slovenia	3863	1104	-	2759	
Spain	15093	12218	-	2875	
Sweden	13093	62		46	
United Kingdom	11776	3182	2227	6367	
Other EU countries	1168	274	548	346	
Other European countries	186091	66926	26412	92753	
The former Yugoslav	100071	00320	20412	92133	
Republic of Macedonia	35640	12023	9876	13741	
Norway	806	566	240	-	
Russian Federation	4956	1458	1652	1846	
Serbia	36593	15506	5473	15614	
Switzerland	215	65	43	107	
Turkey	106314	37308	8083	60923	
Ukraine	1567	-	1045	522	
Other countries	3679	656	561	2462	
Canada	1132	-	-	1132	
Israel	1431	250	358	823	
TICA		10.6	202		





Table 2
Arrivals of visitors from abroad to Bulgaria
by purpose of visit and country of origin in August 2015

(Nur						
Country of origin	Total	Purpose of visit				
Country of origin	Total	Holiday and recreation	Professional	Others		
Total	1729581	933793	128415	667373		
EU	1000464	507982	101813	390669		
Austria	48772	26644	9935	12193		
Belgium	26040	15540	2940	7560		
Croatia	1588	1035	35	518		
Cyprus	3563	1527	255	1781		
Czech Republic	58228	45968	5108	7152		
Denmark	14586	9438	-	5148		
Finland	4490	3742	187	561		
France	44839	18216	10509	16114		
Germany	212178	144033	12553	55592		
Greece	116209	6258	9833	100118		
Hungary	29586	21620	1138	6828		
Ireland	4815	4815	-	-		
Italy	21987	7224	5654	9109		
Malta	38	38	-	-		
Netherlands	35786	14808	3702	17276		
Poland	93339	79080	3889	10370		
Portugal	1720	_	-	1720		
Romania	188637	38678	29752	120207		
Slovakia	16678	13203		3475		
Slovenia	4272	1824	1748	700		
Spain	8409	5174	1294	1941		
Sweden	7915	-	-	7915		
United Kingdom	49539	42424	2899	4216		
Other EU countries	7250	6693	382	175		
Other European countries	544733	288180	19503	237050		
The former Yugoslav	011.00	200100	2,000	20.000		
Republic of Macedonia	54715	47489	3255	3971		
Norway	2055	1738	-	317		
Russian Federation	115161	104555	1661	8945		
Serbia	62541	36917	2483	23141		
Switzerland	3614	1807	258	1549		
Turkey	239090	43799	9184	186107		
Ukraine	67557	51875	2662	13020		
Other countries	48383	45041	928	2414		
Canada	3024	2544	63	417		
Israel	32707	32129	270	308		
Japan	1472	1244	90	138		
USA	11180	9124	505	1551		
Rest of the world	136001	92590	6171	37240		