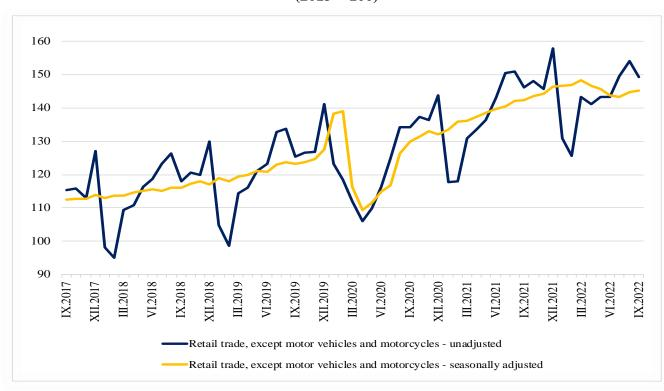


TURNOVER INDICES IN 'RETAIL TRADE, EXCEPT MOTOR VEHICLES AND MOTORCYCLES', SEPTEMBER 2022^{1,2}

In September 2022, the turnover in 'Retail trade, except motor vehicles and motorcycles' at constant prices increased by 0.3% compared to the previous month. The data are preliminary and seasonally adjusted³. The calendar adjusted⁴ turnover increased by 2.1% in September 2022 as compared to the same month of 2021.

Figure 1. Turnover Indices in 'Retail trade, except motor vehicles and motorcycles' (2015 = 100)



¹Data for September 2022 are preliminary.

² The monthly turnover indices reflect the short-term changes in the value of this indicator between two compared periods at constant prices. The information may be used to assess the current situation and the trends in the development of the trade sector as well as for short-term forecasts. In order to calculate the indices, trade enterprises are observed by using a representative sample that forms about 70% of the annual receipts of the observed aggregate. The monthly turnover indices are calculated with 2015 as a base year.

³ Seasonal adjustment is a statistical method, which eliminates the seasonal component of time series.

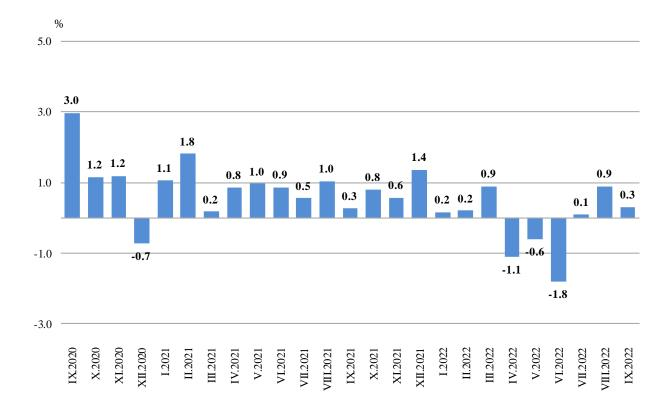
⁴ Calendar adjustment is an adjustment for variations caused by calendar effects, a different number of calendar and working days in the months, national holidays and outliers (for example, the presence of more non-working days in May could contribute to the decline in the retail trade).

Monthly changes

In September 2022, compared to the previous month, an increase in turnover was observed in all major groups: 'Retail sale of automotive fuel in specialised stores'- by 0.8%, 'Retail sale of food, beverages and tobacco' - by 0.5% and 'Retail sale of non-food products (except fuel)' - by 0.3%.

More significant growth in 'Retail sale of non-food products (except fuel)' was reported in 'Retail sale of textiles, clothing, footwear and leather goods in specialised stores' - by 7.6% and in 'Retail sale via mail, order houses or via Internet' - by 3.6%. A decrease was registered in 'Dispensing chemist; retail sale of medical and orthopaedic goods, cosmetic and toilet articles in specialised stores' - by 1.5%.

Figure 2. Change of turnover in 'Retail trade, except motor vehicles and motorcycles' compared to the previous month (Seasonally adjusted)

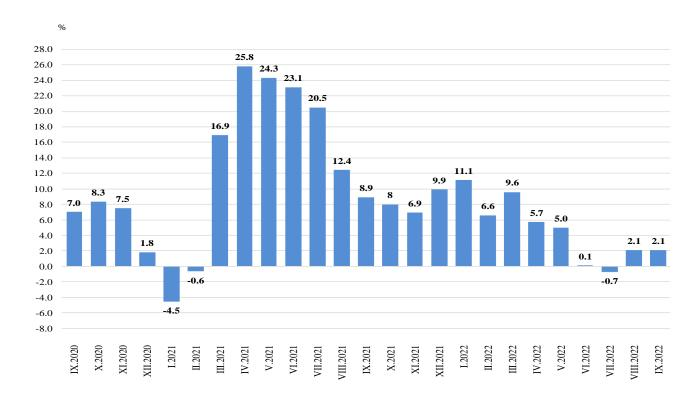


Annual changes

In September 2022, an increase in turnover was observed in 'Retail sale of automotive fuel in specialised stores' (8.8%) and 'Retail sale of non-food products (except fuel)' (3.3%), while a decrease was reported in 'Retail sale of food, beverages and tobacco' (2.8%), compared to the same month of 2021.

In 'Retail sale of non-food products (except fuel)' more significant growth was seen in: 'Retail sale of textiles, clothing, footwear and leather goods'- by 34.7% and 'Retail sale via mail, order houses or via Internet' - by 19.7%. The turnover decreased in 'Retail sale of computers, peripheral units and software; telecommunications equipment' - by 8.8% and in 'Dispensing chemist; retail sale of medical and orthopaedic goods, cosmetic and toilet articles in specialised stores' - by 5.6%.

Figure 3. Change of turnover in 'Retail trade, except motor vehicles and motorcycles' compared to the same month of the previous year (Calendar adjusted)



Annex

Change of turnover in 'Retail trade, except motor vehicles and motorcycles' at constant prices compared to the previous month¹

(Per cent)

Table 1

Francousia autinities	2022									
Economic activities	IV	V	VI	VII	VIII	IX				
Retail trade, except motor vehicles and motorcycles	-1.1	-0.5	-1.7	0.1	1.0	0.3				
Retail sale of food, beverages and tobacco	-0.5	0.0	-2.5	-5.3	6.6	0.5				
Retail sale in non-specialised stores with food, beverages or tobacco predominating	-0.7	-0.1	-2.7	-6.3	7.5	0.6				
Retail sale of food, beverages and tobacco in specialised stores	0.8	0.5	-2.0	1.6	0.7	-1.0				
Retail sale of non-food products (except fuel) of which:	-0.5	-3.3	-0.8	1.5	0.1	0.3				
Other retail sales in non-specialised stores	0.3	1.1	0.6	0.2	0.4	0.7				
Retail sale of textiles, clothing, footwear and leather goods in specialised stores	14.1	-10.7	5.6	-0.1	1.7	7.6				
Retail sale of audio and video equipment; hardware, paints and glass; electrical household appliances, etc. in specialised stores	-4.6	-4.9	1.4	3.1	0.8	0.8				
Retail sale of computers, peripheral units and software; telecommunications equipment, etc. in specialised stores	-6.9	2.8	-7.0	-5.6	-2.3	0.3				
Dispensing chemist; retail sale of medical and orthopaedic goods, cosmetic and toilet articles in specialised stores	-0.5	1.6	0.8	2.2	0.2	-1.5				
Retail sale via mail, order houses or via Internet	-2.1	7.0	-3.4	-1.8	7.0	3.6				
Retail sale of automotive fuel in specialised stores	0.5	-2.3	-1.5	2.1	1.1	0.8				

¹ Seasonally adjusted.

Table 2

Change of turnover in 'Retail trade, except motor vehicles and motorcycles' at constant prices compared to the same month of the previous year¹

(Per cent)

	2022									
Economic activities	IV	V	VI	VII	VIII	IX				
Retail trade, except motor vehicles and motorcycles	5.7	5.0	0.1	-0.7	2.1	2.1				
Retail sale of food, beverages and tobacco	-2.1	0.7	-3.1	-10.2	-3.9	-2.8				
Retail sale in non-specialised stores with food, beverages or tobacco predominating	-2.6	-0.1	-3.3	-11.7	-5.1	-3.4				
Retail sale of food, beverages and tobacco in specialised stores	2.0	5.8	-1.9	-0.1	4.0	1.4				
Retail sale of non-food products (except fuel) of which:	10.0	7.2	1.3	4.0	4.4	3.3				
Other retail sales in non-specialised stores	10.6	10.4	11.2	9.6	8.5	8.3				
Retail sale of textiles, clothing, footwear and leather goods in specialised stores	28.0	7.0	23.8	28.8	22.6	34.7				
Retail sale of audio and video equipment; hardware, paints and glass; electrical household appliances, etc. in specialised stores	15.2	-0.8	-4.0	2.3	3.8	4.9				
Retail sale of computers, peripheral units and software; telecommunications equipment, etc. in specialised stores	6.1	15.7	-1.3	-5.1	-5.6	-8.8				
Dispensing chemist; retail sale of medical and orthopaedic goods, cosmetic and toilet articles in specialised stores	5.1	5.3	-1.8	0.9	-0.5	-5.6				
Retail sale via mail, order houses or via Internet	5.0	19.8	8.9	6.9	12.5	19.7				
Retail sale of automotive fuel in specialised stores	9.7	7.2	3.3	5.0	7.7	8.8				

¹ Calendar adjusted.



Table 3 Turnover Indices in 'Retail trade, except motor vehicles and motorcycles' at constant prices (Seasonally adjusted, 2015 = 100)

T	2021				2022								
Economic activities	IX	X	XI	XII	I	II	III	IV	V	VI	VII	VIII	IX
Retail trade, except motor vehicles and motorcycles	142.4	143.6	144.4	146.3	146.6	146.9	148.2	146.6	145.8	143.3	143.4	144.8	145.3
Retail sale of food, beverages and tobacco	132.0	133.8	134.6	132.7	133.1	132.2	130.6	129.9	129.9	126.7	120.0	127.9	128.5
Retail sale in non- specialised stores with food, beverages or tobacco predominating	130.9	133.1	134.0	131.8	132.1	130.9	129.1	128.2	128.1	124.7	116.9	125.7	126.5
Retail sale of food, beverages and tobacco in specialised stores	140.0	138.6	138.8	139.3	141.1	141.8	141.6	142.8	143.5	140.7	143.0	144.0	142.6
Retail sale of non-food products (except fuel) of which:	167.3	167.3	167.8	167.9	169.9	171.9	177.7	176.8	170.9	169.5	172.0	172.2	172.7
Other retail sales in non-specialised stores	169.2	168.9	171.1	175.3	176.2	177.5	178.2	178.8	180.7	181.7	182.0	182.8	184.1
Retail sale of textiles, clothing, footwear and leather goods in specialised stores	115.7	115.3	109.4	117.9	117.1	119.7	133.1	151.9	135.6	143.2	143.0	145.5	156.5
Retail sale of audio and video equipment; hardware, paints and glass; electrical household appliances, etc. in specialised stores	162.9	163.1	159.7	159.9	166.5	172.2	177.9	169.8	161.5	163.7	168.7	170.1	171.4
Retail sale of computers, peripheral units and software; telecommunications equipment, etc. in specialised stores	144.5	140.7	142.5	146.6	143.6	151.9	163.5	152.3	156.6	145.6	137.4	134.2	134.6
Dispensing chemist; retail sale of medical and orthopaedic goods, cosmetic and toilet articles in specialised stores	185.4	189.5	188.3	182.5	183.5	173.1	170.0	169.2	171.9	173.2	177.0	177.3	174.6
Retail sale via mail, order houses or via Internet	429.7	426.3	572.4	459.4	449.7	427.7	465.1	455.3	487.3	470.8	462.4	494.6	512.4
Retail sale of automotive fuel in specialised stores	106.0	108.4	110.6	111.0	114.9	116.9	115.5	116.1	113.4	111.7	114.1	115.4	116.3



Table 4 Turnover Indices in 'Retail trade, except motor vehicles and motorcycles' at constant prices (Calendar adjusted, 2015 = 100)

	2019	2020		202	21		2022								
Economic activities	IX	IX	IX	X	XI	XII	I	II	III	IV	V	VI	VII	VIII	IX
Retail trade, except motor vehicles and motorcycles	125.5	134.3	146.2	148.2	145.8	158.0	130.9	125.7	143.4	141.1	143.3	143.2	149.4	154.1	149.3
Retail sale of food, beverages and tobacco	121.7	124.3	131.6	135.2	130.4	148.0	123.8	115.7	128.9	127.9	130.6	128.6	127.4	136.5	127.9
Retail sale in non-specialised stores with food, beverages or tobacco predominating	120.0	120.9	129.4	134.2	129.5	147.1	122.6	114.2	127.2	125.5	127.9	125.9	123.3	132.9	125.0
Retail sale of food, beverages and tobacco in specialised stores	130.0	145.2	142.9	138.0	132.4	149.9	128.5	123.0	136.8	141.9	146.0	144.0	153.2	158.4	144.9
Retail sale of non-food products (except fuel)	133.1	152.9	172.0	174.9	176.4	190.7	150.4	145.3	171.3	167.3	168.4	167.7	174.4	177.2	177.7
of which: Other retail sales in non- specialised stores	150.5	174.5	180.7	168.3	166.0	200.8	145.8	144.3	164.7	170.5	181.1	186.2	200.4	207.0	195.7
Retail sale of textiles, clothing, footwear and leather goods in specialised stores	155.5	148.9	138.2	129.4	109.8	150.7	96.7	90.8	121.2	139.4	158.2	148.1	147.3	140.9	186.1
Retail sale of audio and video equipment; hardware, paints and glass; electrical household appliances, etc. in specialised stores	139.5	160.1	176.6	182.0	178.8	180.3	133.7	130.9	160.8	166.7	150.8	161.2	180.4	183.0	185.3
Retail sale of computers, peripheral units and software; telecommunications equipment, etc. in specialised stores	124.3	133.3	150.5	144.3	145.9	166.7	124.3	132.1	162.0	149.4	153.6	147.5	140.4	138.8	137.3
Dispensing chemist; retail sale of medical and orthopaedic goods, cosmetic and toilet articles in specialised stores	99.3	129.2	174.7	193.2	187.1	200.2	184.2	166.6	182.2	165.1	169.7	165.3	173.2	175.5	165.0
Retail sale via mail, order houses or via Internet	255.7	415.1	403.5	424.1	633.0	540.3	472.9	428.5	475.7	443.7	464.2	443.7	421.1	446.2	483.0
Retail sale of automotive fuel in specialised stores	116.4	111.8	115.8	112.5	105.8	102.6	100.3	100.5	107.7	106.6	110.5	116.0	135.4	135.7	126.0