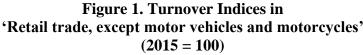
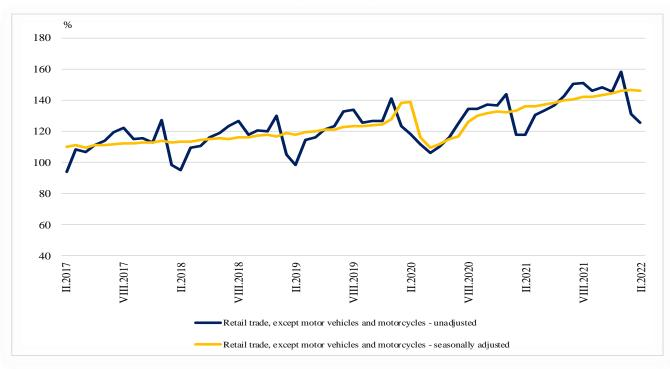


TURNOVER INDICES IN 'RETAIL TRADE, EXCEPT MOTOR VEHICLES AND MOTORCYCLES', FEBRUARY 2022^{1,2}

According to the preliminary seasonally adjusted data³ in February 2022 the turnover in 'Retail trade, except motor vehicles and motorcycles' at constant prices decreased by 0.5% compared to the previous month.

In February 2022, the calendar adjusted⁴ turnover in 'Retail trade, except motor vehicles and motorcycles' grew by 6.6% in comparison with the same month of 2021.





¹Data for February 2022 are preliminary.

² The monthly turnover indices reflect the short-term changes in the value of this indicator between two compared periods at constant prices. The information may be used to assess the current situation and the trends in the development of the trade sector as well as for short-term forecasts. In order to calculate the indices trade enterprises are observed by using a representative sample that forms about 70% of the annual receipts of the observed aggregate. The monthly turnover indices are calculated with 2015 as a base year.

³ Seasonal adjustment is a statistical method, which eliminates the seasonal component of time series.

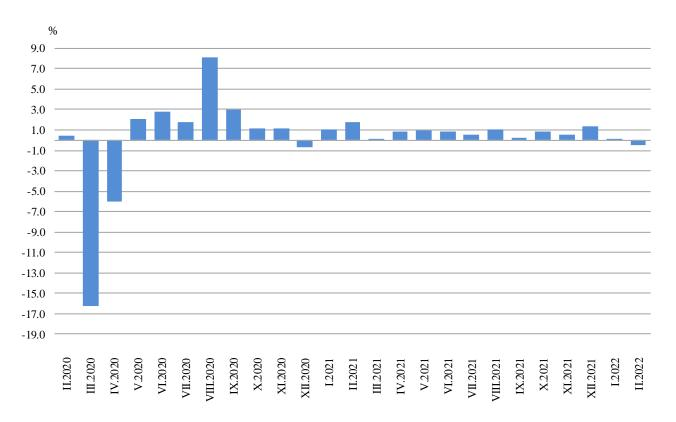
⁴ Calendar adjustment is an adjustment for variations caused by calendar effects, a different number of calendar and working days in the months, national holidays and outliers (for example the presence of more non-working days in May could contribute to the decline in the retail trade).

Monthly changes

In February 2022 compared to the previous month, a decrease of turnover was observed in 'Retail sale of non-food products (except fuel)' - by 1.1% and in 'Retail sale of food, beverages and tobacco' - by 0.2%. An increase was registered in 'Retail sale of automotive fuel in specialised stores' - by 2.4%.

A more significant decline in 'Retail sale of non-food products (except fuel)' was seen in 'Dispensing chemist; retail sale of medical and orthopaedic goods, cosmetic and toilet articles in specialised stores' - by 6.0% and in 'Retail sale via mail order houses or via Internet' - by 5.0%. A more considerable increase was registred in 'Retail sale of computers, peripheral units and software; telecommunications equipment' - by 4.5%.

Figure 2. Change of turnover in 'Retail trade, except motor vehicles and motorcycles' compared to the previous month (Seasonally adjusted)

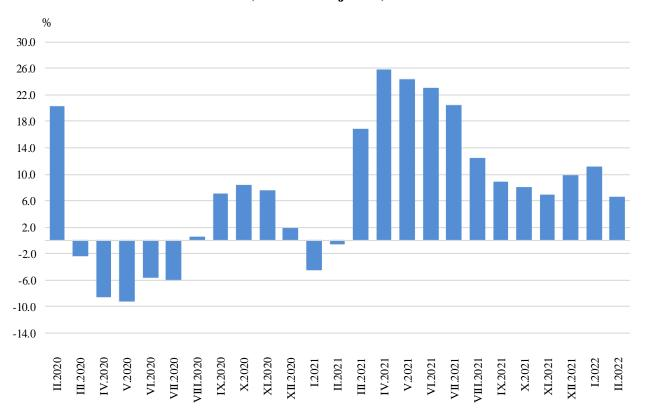


Annual changes

In February 2022, compared to the same month of 2021, a rise of turnover was observed in all major groups: 'Retail sale of automotive fuel in specialised stores' (14.9%), 'Retail sale of non-food products (except fuel)' (6.4%) and 'Retail sale of food, beverages and tobacco' (3.4%).

A more considerable rise of turnover in 'Retail sale of non-food products (except fuel)' was registered in 'Dispensing chemist; retail sale of medical and orthopaedic goods, cosmetic and toilet articles in specialised stores' - by 16.0%, in 'Other retail sale in non-specialised stores' - by 12.5% and in 'Retail sale via mail order houses or via Internet' - by 11.8%. A drop was reported in 'Retail sale of textiles, clothing, footwear and leather goods in specialised stores' - by 25.0%.

Figure 3. Change of turnover in 'Retail trade, except motor vehicles and motorcycles' compared to the same month of the previous year (Calendar adjusted)



Annex

Change of turnover in 'Retail trade, except motor vehicles and motorcycles' at constant prices compared to the previous month¹

(Per cent)

Table 1

		2022				
Economic activities	ı					
	IX	X	XI	XII	I	II
Retail trade, except motor vehicles and motorcycles	0.3	0.8	0.6	1.3	0.2	-0.5
Retail sale of food, beverages and tobacco	-0.2	1.4	0.6	-1.4	0.3	-0.2
Retail sale in non-specialised stores with food, beverages or tobacco predominating	-0.2	1.7	0.7	-1.6	0.2	-0.5
Retail sale of food, beverages and tobacco in specialised stores	0.1	-1.0	0.1	0.4	1.3	0.6
Retail sale of non-food products (except fuel) of which:	0.5	0.0	0.3	0.1	1.2	-1.1
Other retail sales in non-specialised stores	1.6	-0.2	1.3	2.5	0.5	1.0
Retail sale of textiles, clothing, footwear and leather goods in specialised stores	0.9	-0.3	-5.1	7.8	-0.7	-0.8
Retail sale of audio and video equipment; hardware, paints and glass; electrical household appliances, etc. in specialised stores	0.6	0.1	-2.1	0.1	4.1	1.0
Retail sale of computers, peripheral units and software; telecommunications equipment, etc. in specialised stores	4.1	-2.6	1.3	2.9	-2.0	4.5
Dispensing chemist; retail sale of medical and orthopaedic goods, cosmetic and toilet articles in specialised stores	3.3	2.2	-0.6	-3.1	0.5	-6.0
Retail sale via mail order houses or via Internet	-2.2	-0.8	34.3	-19.7	-2.1	-5.0
Retail sale of automotive fuel in specialised stores	-0.2	2.3	2.0	0.4	3.5	2.4

¹ Seasonally adjusted.

Change of turnover in

'Retail trade, except motor vehicles and motorcycles' at constant prices compared to the same month of the previous year¹

(Per cent) 2021 2022 **Economic activities** I IX X ΧI XII II Retail trade, except motor vehicles and 8.9 8.0 6.9 9.9 11.1 6.6 motorcycles Retail sale of food, beverages and tobacco 5.9 7.7 9.6 3.9 3.4 3.1 Retail sale in non-specialised stores with food, 7.0 9.8 11.6 4.0 4.3 beverages or tobacco predominating 3.4 Retail sale of food, beverages and tobacco in -5.2 -3.1 -3.0 1.0 3.4 -1.6 specialised stores Retail sale of non-food products (except fuel) 12.5 8.4 13.7 14.8 6.4 4.6 of which: Other retail sales in non-specialised stores 3.6 0.7 3.9 12.7 12.8 12.5 Retail sale of textiles, clothing, footwear and -7.2 -9.4 -13.5 40.8 3.8 -25.0 leather goods in specialised stores Retail sale of audio and video equipment; hardware, paints and glass; electrical household 10.3 7.1 -4.6 -2.2 2.8 7.6 appliances, etc. in specialised stores Retail sale of computers, peripheral units and software; telecommunications equipment, etc. in 12.9 3.3 3.3 8.3 6.5 3.0 specialised stores Dispensing chemist; retail sale of medical and orthopaedic goods, cosmetic and toilet articles in 35.2 31.1 21.1 38.0 35.8 16.0 specialised stores Retail sale via mail order houses or via Internet -2.8 -9.1 10.6 -0.2 22.4 11.8 Retail sale of automotive fuel in specialised stores 3.6 6.9 9.8 13.5 17.2 14.9

¹ Calendar adjusted.



Table 3 Turnover Indices in 'Retail trade, except motor vehicles and motorcycles' at constant prices (Seasonally adjusted, 2015 = 100)

E						2021						202	22
Economic activities	II	III	IV	V	VI	VII	VIII	IX	X	XI	XII	I	II
Retail trade, except motor vehicles and motorcycles	135.9	136.1	137.3	138.6	139.8	140.6	142.0	142.4	143.6	144.4	146.3	146.6	145.9
Retail sale of food, beverages and tobacco	127.6	127.3	131.3	128.6	130.5	132.8	132.3	132.0	133.8	134.6	132.7	133.1	132.8
Retail sale in non- specialised stores with food, beverages or tobacco predominating Retail sale of food, beverages and tobacco in specialised stores	126.2	125.8 138.4	130.2	127.2	129.0	131.5	131.2	130.9	133.1	134.0	131.8	132.1	131.5
•	137.4	138.4	139.1	138.4	141.7	142.5	139.9	140.0	138.6	138.8	139.3	141.1	142.0
Retail sale of non-food products (except fuel) of which:	154.9	156.5	161.2	161.9	164.1	163.7	166.4	167.3	167.3	167.8	167.9	169.9	168.1
Other retail sales in non- specialised stores	155.5	155.2	159.1	161.2	162.4	164.9	166.5	169.2	168.9	171.1	175.3	176.2	177.9
Retail sale of textiles, clothing, footwear and leather goods in specialised stores	155.0	139.4	126.6	132.3	122.6	116.6	114.7	115.7	115.3	109.4	117.9	117.1	116.2
Retail sale of audio and video equipment; hardware, paints and glass; electrical household appliances, etc. in specialised stores	159.2	157.1	161.6	157.8	162.2	162.7	162.0	162.9	163.1	159.7	159.9	166.5	168.1
Retail sale of computers, peripheral units and software; telecommunications equipment, etc. in specialised stores	147.2	140.4	143.2	137.3	147.2	142.2	138.8	144.5	140.7	142.5	146.6	143.6	150.1
Dispensing chemist; retail sale of medical and orthopaedic goods, cosmetic and toilet articles in specialised stores	145.7	155.8	158.3	163.3	174.3	175.5	179.4	185.4	189.5	188.3	182.5	183.5	172.5
Retail sale via mail order houses or via Internet	377.0	407.3	429.8	407.3	430.4	427.6	439.4	429.7	426.3	572.4	459.4	449.7	427.1
Retail sale of automotive fuel in specialised stores	103.4	100.7	106.5	105.3	105.0	107.3	106.2	106.0	108.4	110.6	111.0	114.9	117.7



Table 4 Turnover Indices in 'Retail trade, except motor vehicles and motorcycles' at constant prices (Calendar adjusted, 2015=100)

TO	2019	2020						2021						202	22
Economic activities	II	II	II	Ш	IV	V	VI	VII	VIII	IX	X	XI	XII	I	П
Retail trade, except motor vehicles and motorcycles	98.6	118.6	117.9	130.8	133.5	136.5	143.0	150.5	151.0	146.2	148.2	145.8	158.0	130.9	125.7
Retail sale of food, beverages and tobacco	96.4	112.6	111.9	126.7	130.6	129.7	132.7	141.8	142.1	131.6	135.2	130.4	148.0	123.8	115.7
Retail sale in non- specialised stores with food, beverages or tobacco predominating	94.1	109.9	110.4	125.1	128.8	128.0	130.2	139.6	140.1	129.4	134.2	129.5	147.1	122.6	114.2
Retail sale of food, beverages and tobacco in specialised stores	110.0	127.8	118.9	133.6	139.1	138.0	146.8	153.3	152.3	142.9	138.0	132.4	149.9	128.5	123.0
Retail sale of non-food products (except fuel) of which:	103.8	130.8	136.5	150.5	152.1	157.1	165.5	167.7	169.7	172.0	174.9	176.4	190.7	150.4	145.3
Other retail sales in non-specialised stores	112.7	126.0	128.3	146.5	154.2	164.1	167.5	182.9	190.7	180.7	168.3	166.0	200.8	145.8	144.3
Retail sale of textiles, clothing, footwear and leather goods in specialised stores Retail sale of audio and	100.5	122.2	120.1	125.9	108.9	147.9	119.6	114.4	114.9	138.2	129.4	109.8	150.7	96.7	90.1
video equipment; hardware, paints and glass; electrical household appliances, etc. in specialised stores	92.7	117.0	121.7	134.6	144.7	152.0	168.0	176.3	176.3	176.6	182.0	178.8	180.3	133.7	130.9
Retail sale of computers, peripheral units and software; telecommunications equipment, etc. in specialised stores	97.4	117.3	128.3	134.6	140.8	132.8	149.4	147.9	147.0	150.5	144.3	145.9	166.7	124.3	132.1
Dispensing chemist; retail sale of medical and orthopaedic goods, cosmetic and toilet articles in specialised stores	100.4	145.4	143.6	166.1	157.1	161.2	168.4	171.6	176.3	174.7	193.2	187.1	200.2	184.2	166.6
Retail sale via mail order houses or via Internet	249.2	287.5	383.3	416.9	422.6	387.4	407.6	394.1	396.7	403.5	424.1	633.0	540.3	472.9	428.5
Retail sale of automotive fuel in specialised stores	91.9	103.0	87.5	94.4	97.2	103.1	112.3	129.0	126.0	115.8	112.5	105.8	102.6	100.3	100.5