





TURNOVER INDICES IN 'RETAIL TRADE, EXCEPT OF MOTOR VEHICLES AND MOTORCYCLES' IN JANUARY 2021^{1,2}

According to the preliminary seasonally adjusted data³ in January 2021 the turnover in **'Retail trade,** except of motor vehicles and motorcycles' at constant prices increased by 1.8% compared to the previous month.

In January 2021, the working day adjusted⁴ turnover in '**Retail trade**, except of motor vehicles and motorcycles' fell by 3.9% in comparison with the same month of the previous year.

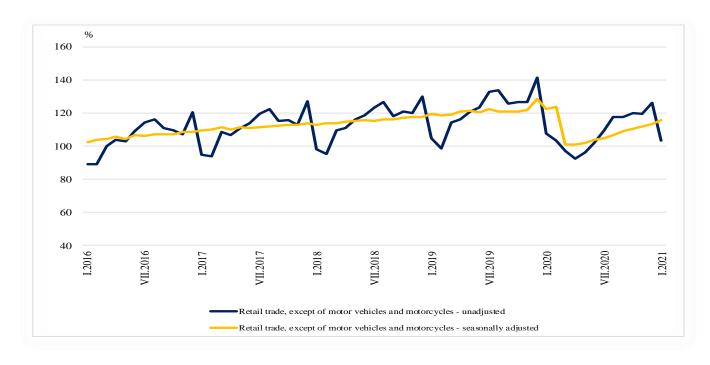


Figure 1. Turnover Indices in 'Retail trade, except of motor vehicles and motorcycles' (2015 = 100)

¹ Data for January 2021 are preliminary.

³ Seasonal adjustment is a statistical method, which eliminates the seasonal component of time series.

 $^{^2}$ The monthly turnover indices reflect the short-term changes in the value of this indicator between two compared periods at constant prices. The information may be used to assess the current situation and the trends in the development of the trade sector as well as for short-term forecasts. In order to calculate the indices trade enterprises are observed by using a representative sample that forms about 70% of the annual receipts of the observed aggregate. The monthly turnover indices are calculated with 2015 as a base year.

⁴ Working day adjustment is an adjustment for variations caused by calendar effects, different number of calendar and working days in the months, national holydays and outliers (for example the presence of more non-working days in May could contribute to the decline in the retail trade).





Monthly changes

In January 2021 compared to the previous month, increase of turnover was observed in all major groups: 'Retail sale of non-food products (including fuel) - by 7.1%, in the 'Retail sale of automotive fuel in specialized stores' - by 3.6% and in the 'Retail sale of food, beverages and tobacco' - by 1.0%. In the 'Retail sale of non-food products except fuel' more compelling growth of turnover was registered in the 'Retail sale of textiles, clothing, footwear and leather goods in specialised stores' - by 37.0%, in the 'Dispensing chemist; retail sale of medical and orthopaedic goods, cosmetic and toilet articles in specialised stores' - by 5.8% and in the 'Retail sale of audio and video equipment; hardware, paints and glass; electrical household appliances' - by 3.8%. Significant decline was noted in the 'Retail sale via mail order houses or via Internet' - by 15.4%.

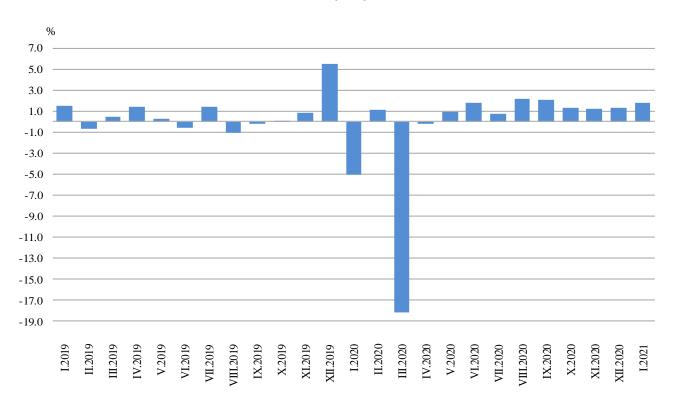


Figure 2. Change of turnover in 'Retail trade, except of motor vehicles and motorcycles' compared to the previous month (Seasonally adjusted)





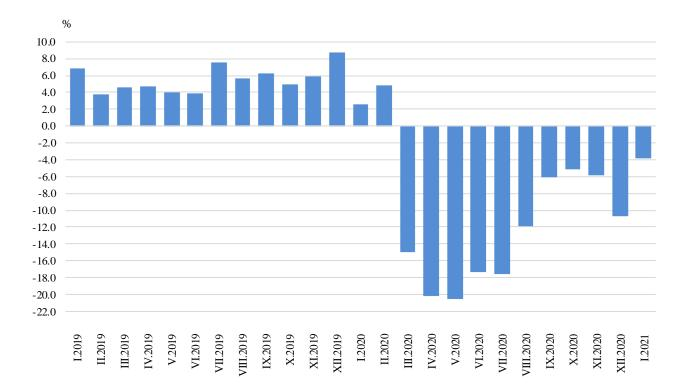


Annual changes

In January 2021 compared to the same month of 2020, drop of turnover was reported in: 'Retail sale of automotive fuel in specialised stores' (21.8%), 'Retail sale of non-food products, except fuel' (1.9%), while in 'Retail sale of food, beverages and tobacco' was seen an increase (2.2%).

Significant decline of turnover in the 'Retail sale of non-food products, except fuel' was registered in the 'Retail sale of textiles, clothing, footwear and leather goods in specialised stores' - by 27.3% and in the 'Dispensing chemist; retail sale of medical and orthopaedic goods, cosmetic and toilet articles in specialised stores' - by 8.7%. Major rise was observed in the 'Retail sale via mail order houses or via Internet' - by 23.5%.

Figure 3. Change of turnover in 'Retail trade, except of motor vehicles and motorcycles' compared to the same month of the previous year (Working day adjusted)









Annex

Table 1

Change of turnover in 'Retail trade, except of motor vehicles and motorcycles' at constant prices compared to the previous month¹

					(Pe	er cent)				
Economic activities	2020									
Economic acuvities	VIII	IX	Х	XI	XII	Ι				
Retail trade, except of motor vehicles and motorcycles	2.2	2.1	1.4	1.3	1.3	1.8				
Retail sale of food, beverages and tobacco	4.1	5.1	0.3	-1.2	3.6	1.0				
Retail sale in non-specialised stores with food, beverages or tobacco predominating	4.6	3.8	0.5	-0.6	4.3	1.2				
Retail sale of food, beverages and tobacco in specialised stores	1.3	14.3	-1.2	-4.7	-0.5	-0.4				
Retail sale of non-food products (except fuel) of which:	4.3	3.6	3.0	3.2	-8.7	7.1				
Other retail sale in non-specialised stores	14.0	14.2	-0.4	-1.9	-0.6	-0.8				
Retail sale of textiles, clothing, footwear and leather goods in specialised stores	2.9	5.5	1.8	-5.5	-27.4	37.0				
Retail sale of audio and video equipment; hardware, paints and glass; electrical household appliances, etc. in specialised stores	3.8	2.0	1.4	2.5	-1.7	3.8				
Retail sale of computers, peripheral units and software; telecommunications equipment, etc. in specialised stores	9.4	2.2	4.4	0.9	-0.8	0.7				
Dispensing chemist; retail sale of medical and orthopaedic goods, cosmetic and toilet articles in specialised stores	4.8	5.8	4.9	5.8	-17.6	5.8				
Retail sale via mail order houses or via Internet	10.5	8.6	5.9	10.7	-11.4	-15.4				
Retail sale of automotive fuel in specialised stores	1.6	2.5	-1.0	-0.5	-4.8	3.6				

¹ Seasonally adjusted.





Table2

Change of turnover in 'Retail trade, except of motor vehicles and motorcycles' at constant prices compared to the same month of the previous year¹

					(P	er cent)
Foonamie estimities			2021			
Economic activities	VIII	IX	X	XI	XII	Ι
Retail trade, except of motor vehicles and motorcycles	-12.0	-6.1	-5.1	-5.8	-10.7	-3.9
Retail sale of food, beverages and tobacco	-16.9	-10.4	-10.2	-14.2	-7.6	2.2
Retail sale in non-specialised stores with food, beverages or tobacco predominating	-17.7	-12.1	-12.0	-15.4	-8.0	2.7
Retail sale of food, beverages and tobacco in specialised stores	-11.7	1.4	2.2	-5.8	-4.4	-1.5
Retail sale of non-food products (except fuel)	-5.2	0.4	2.5	3.2	-8.2	-1.9
of which:						
Other retail sale in non-specialised stores	-7.2	6.5	7.8	2.3	3.3	4.1
Retail sale of textiles, clothing, footwear and leather goods in specialised stores	-20.9	-14.9	-13.4	-24.9	-46.1	-27.3
Retail sale of audio and video equipment; hardware, paints and glass; electrical household appliances, etc. in specialised stores	2.8	4.3	2.5	4.8	-3.1	6.1
Retail sale of computers, peripheral units and software; telecommunications equipment, etc. in specialised stores	-8.9	-5.3	-3.1	-3.8	-3.5	-2.5
Dispensing chemist; retail sale of medical and orthopaedic goods, cosmetic and toilet articles in specialised stores	-6.7	0.1	5.9	11.3	-14.3	-8.7
Retail sale via mail order houses or via Internet	43.2	54.0	57.1	71.8	38.8	23.5
Retail sale of automotive fuel in specialised stores	-18.4	-15.1	-16.4	-15.8	-27.0	-21.8

¹ Working day adjusted.





Table 3

Turnover Indices in 'Retail trade, except of motor vehicles and motorcycles' at constant prices

(Seasonally adjusted, 2015 = 100)

	2020											2021	
Economic activities	Ι	II	III	IV	V	VI	VII	VIII	IX	Χ	XI	XII	I
Retail trade, except of motor vehicles and motorcycles	122.3	123.7	101.2	101.0	102.0	103.8	104.6	106.9	109.1	110.6	112.0	113.5	115.5
Retail sale of food, beverages and tobacco	110.8	113.0	114.1	111.5	99.9	99.4	98.9	103.0	108.3	108.6	107.3	111.2	112.3
Retail sale in non- specialised stores with food, beverages or tobacco predominating	108.2	110.3	112.0	111.6	97.9	96.8	96.3	100.7	104.5	105.0	104.4	108.9	110.2
Retail sale of food, beverages and tobacco in specialised stores	129.4	132.6	129.8	110.4	114.2	118.2	118.0	119.5	136.6	134.9	128.6	128.0	127.5
Retail sale of non-food products (except fuel)	135.3	138.1	104.2	104.9	109.0	113.2	115.6	120.6	124.9	128.6	132.7	121.1	129.7
of which: Other retail sale in non- specialised stores	138.5	137.5	135.3	134.0	131.0	129.6	113.5	129.4	147.8	147.2	144.4	143.6	142.5
Retail sale of textiles, clothing, footwear and leather goods in specialised stores	142.2	143.0	53.9	36.2	59.7	97.2	100.8	103.7	109.4	111.4	105.3	76.4	104.7
Retail sale of audio and video equipment; hardware, paints and glass; electrical household appliances, etc. in specialised stores	141.3	141.9	99.7	108.5	121.7	127.3	132.6	137.6	140.3	142.3	145.9	143.4	148.9
Retail sale of computers, peripheral units and software; telecommunications equipment, etc. in specialised stores	121.9	123.9	73.1	86.1	91.7	96.5	101.0	110.5	112.9	117.9	119.0	118.1	118.9
Dispensing chemist; retail sale of medical and orthopaedic goods, cosmetic and toilet articles in specialised stores	112.3	114.2	117.1	97.1	87.7	92.2	95.6	100.2	106.0	111.2	117.6	96.9	102.5
Retail sale via mail order houses or via Internet	295.6	271.5	269.1	299.1	316.7	331.4	346.6	382.9	415.8	440.4	487.5	431.9	365.3
Retail sale of automotive fuel in specialised stores	110.6	110.7	69.6	66.8	71.4	83.0	85.6	87.0	89.2	88.3	87.9	83.7	86.7





Table 4

Turnover Indices in 'Retail trade, except of motor vehicles and motorcycles' at constant prices (Working day adjusted, 2015 = 100)

T	2018	2019	2020										2021		
Economic activities	Ι	Ι	Ι	Π	III	IV	V	VI	VII	VIII	IX	X	XI	XII	Ι
Retail trade, except of motor vehicles and motorcycles	98.2	104.9	107.6	103.4	97.3	92.6	96.2	101.8	109.4	117.7	117.8	120.2	119.5	126.1	103.4
Retail sale of food, beverages and tobacco Retail sale in non- specialised stores with	101.3	104.7	102.3	98.8	113.7	108.1	100.7	99.8	102.8	112.8	109.1	110.2	104.4	126.0	104.5
food, beverages or tobacco predominating Retail sale of food, beverages and tobacco	100.2	102.5	99.8	96.0	111.4	107.1	98.1	96.4	99.2	109.6	105.5	106.7	101.3	123.4	102.5
in specialised stores	105.7	117.7	117.2	116.0	126.7	111.5	116.1	121.0	125.6	132.7	131.8	132.1	124.0	140.3	115.5
Retail sale of non-food products (except fuel) of which:	102.0	108.7	117.1	112.9	97.2	93.8	103.2	111.0	119.5	128.9	133.6	140.7	147.2	146.5	114.9
Other retail sale in non-specialised stores Retail sale of textiles, clothing, footwear and leather goods in	98.6	116.3	122.2	115.7	130.2	120.5	119.9	120.0	125.9	153.0	160.3	153.6	146.8	163.6	127.2
specialised stores Retail sale of audio and video equipment; hardware, paints and glass; electrical household appliances, etc. in specialised	99.8	108.4	113.3	105.6	48.2	33.5	60.4	96.1	104.3	108.7	132.8	125.2	113.8	95.3	82.4
stores Retail sale of computers, peripheral units and software; telecommunications equipment, etc. in	78.2	93.7	111.5	106.4	92.7	98.1	123.2	128.1	138.9	144.6	145.5	154.4	170.3	167.5	118.3
specialised stores Dispensing chemist; retail sale of medical and orthopaedic goods, cosmetic and toilet articles in specialised	107.1	102.8	105.6	103.5	69.6	83.6	89.3	95.9	105.1	119.2	117.7	123.3	124.7	135.9	103.0
stores Retail sale via mail order houses or via		109.7	114.0	111.8		94.6	86.1	87.5	92.8	98.3		113.4	118.8		104.1
Internet	188.8	269.3	297.0	272.7	272.9	292.0	302.2	316.3	322.7	348.4	393.7	442.8	542.8	513.6	366.8
Retail sale of automotive fuel in specialised stores	84.3	97.4	96.8	91.1	66.9	60.9	71.8	85.6	99.6	102.6	98.8	92.9	85.2	79.9	75.7