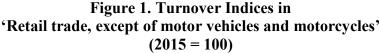


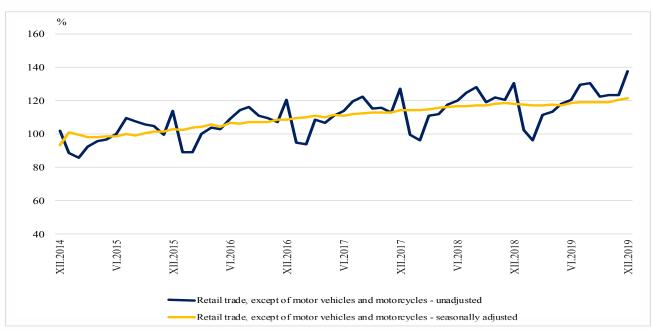


TURNOVER INDICES IN 'RETAIL TRADE, EXCEPT OF MOTOR VEHICLES AND MOTORCYCLES' IN DECEMBER 2019^{1, 2}

According to the preliminary seasonally adjusted data³ in December 2019 the turnover in 'Retail trade, except of motor vehicles and motorcycles' at constant prices increased by 0.7% compared to the previous month.

In December 2019, the working day adjusted⁴ turnover in 'Retail trade, except of motor vehicles and motorcycles' marked an increase by 5.4% in comparison with the same month of 2018.





¹ Data for December 2019 are preliminary.

² The monthly turnover indices reflect the short-term changes in the value of this indicator between two compared periods at constant prices. The information may be used to assess the current situation and the trends in the development of the trade sector as well as for short-term forecasts. In order to calculate the indices trade enterprises are observed by using a representative sample that forms about 70% of the annual receipts of the observed aggregate. The monthly turnover indices are calculated with 2015 as a base year.

³ Seasonal adjustment is a statistical method, which eliminates the seasonal component of time series.

⁴ Working day adjustment is an adjustment for variations caused by calendar effects, different number of calendar and working days in the months, national holydays and outliers (for example the presence of more non-working days in May could contribute to the decline in the retail trade).



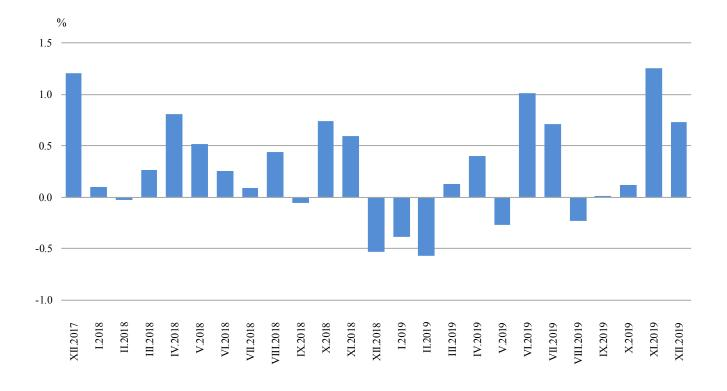


Monthly changes

In December 2019 compared to the previous month, increase of turnover was observed in the 'Retail sale of automotive fuel in specialised stores' - by 4.7%, and in the 'Retail sale of non-food products except fuel' - by 1.1%. Decrease of turnover was seen in the 'Retail sale of food, beverages and tobacco' - by 0.2%.

In the 'Retail sale of non-food products except fuel' a rise was reported in the 'Dispensing chemist; retail sale of medical and orthopaedic goods, cosmetic and toilet articles in specialised stores' - by 6.2%, and in the 'Retail sale via mail order houses or via Internet' - by 2.7%. More significant decrease of turnover was seen in the 'Retail sale of computers, peripheral units and software; telecommunications equipment, etc. in specialised stores' - by 2.5%, and in the 'Retail sale of textiles, clothing, footwear and leather goods in specialised stores' - by 1.6%.

Figure 2. Change of turnover in 'Retail trade, except of motor vehicles and motorcycles' compared to the previous month (Seasonally adjusted)





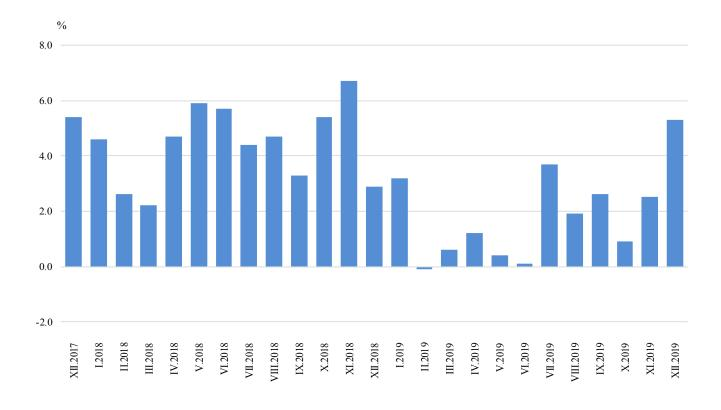


Annual changes

In December 2019 compared to the same month of 2018, the turnover run up in the 'Retail sale of non-food products except fuel' (by 10.0%), and in 'Retail sale of food, beverages and tobacco' (by 2.1%). A decline was reported in the 'Retail sale of automotive fuel in specialised stores' (by 1.0%).

More significant growth in the 'Retail sale of non-food products except fuel' was observed in the 'Retail sale of information and communication equipment; other household equipment (except textiles); cultural and recreation goods, etc. in specialised stores - by 21.4%, in the 'Retail sale of computers, peripheral units and software; telecommunications equipment, etc. in specialised stores' - by 13.1%, and in the 'Other retail sale in non-specialised stores' - by 11.7%. A drop was registered in the 'Dispensing chemist; retail sale of medical and orthopaedic goods, cosmetic and toilet articles' - by 0.5%.

Figure 3. Change of turnover in 'Retail trade, except of motor vehicles and motorcycles' compared to the same month of the previous year (Working day adjusted)







Annex

Table 1

Change of turnover in 'Retail trade, except of motor vehicles and motorcycles' at constant prices compared to the previous month¹

(Per cent)

					(Per	cent)
Economic activities						
Economic activities	VII	VIII	IX	X	XI	XII
Retail trade, except of motor vehicles and motorcycles	0.7	-0.3	0.0	0.2	1.3	0.7
Retail sale of food, beverages and tobacco	0.9	0.2	0.2	0.4	1.1	-0.2
Retail sale in non-specialised stores with food, beverages or tobacco predominating	0.7	0.3	0.1	0.3	1.2	-0.6
Retail sale of food, beverages and tobacco in specialised stores	2.0	-0.6	0.3	1.1	3.0	1.2
Retail sale of non-food products (except fuel) of which:	1.1	-0.6	0.2	1.4	2.4	1.1
Other retail sale in non-specialised stores	0.9	0.2	1.1	0.8	-0.9	-0.2
Retail sale of textiles, clothing, footwear and leather goods in specialised stores	1.5	1.1	1.3	1.7	0.8	-1.6
Retail sale of audio and video equipment; hardware, paints and glass; electrical household appliances, etc. in specialised stores	-0.2	-0.5	0.1	2.2	7.0	-0.8
Retail sale of computers, peripheral units and software; telecommunications equipment, etc. in specialised stores	7.9	-3.9	-1.6	3.7	1.8	-2.5
Dispensing chemist; retail sale of medical and orthopaedic goods, cosmetic and toilet articles in specialised stores	2.3	0.2	-0.3	-0.2	4.2	6.2
Retail sale via mail order houses or via Internet	9.1	-7.3	-1.0	1.8	1.0	2.7
Retail sale of automotive fuel in specialised stores	0.8	-0.6	0.0	-2.5	-1.8	4.7

¹ Seasonally adjusted.





Change of turnover in 'Retail trade, except of motor vehicles and motorcycles' at constant prices compared to the same month of the previous year¹

(Per cent)

Table 2

					(Per	cent)
Economic activities	VII	VIII	IX	X	XI	XII
Retail trade, except of motor vehicles and motorcycles	3.8	2.0	2.6	0.9	2.5	5.4
Retail sale of food, beverages and tobacco	1.2	0.9	1.3	-0.2	2.1	2.1
Retail sale in non-specialised stores with food, beverages or tobacco predominating	0.8	0.8	1.1	-0.6	1.4	1.1
Retail sale of food, beverages and tobacco in specialised stores	4.8	2.5	2.8	2.8	7.2	11.0
Retail sale of non-food products (except fuel) of which:	4.6	2.0	2.0	1.7	5.8	10.0
Other retail sale in non-specialised stores	2.7	2.8	2.8	6.3	5.4	11.7
Retail sale of textiles, clothing, footwear and leather goods in specialised stores	5.6	8.5	6.6	9.3	7.2	5.5
Retail sale of audio and video equipment; hardware, paints and glass; electrical household appliances, etc. in specialised stores	8.3	5.7	6.6	5.5	14.7	21.4
Retail sale of computers, peripheral units and software; telecommunications equipment, etc. in specialised stores	11.6	2.0	2.3	7.9	10.0	13.1
Dispensing chemist; retail sale of medical and orthopaedic goods, cosmetic and toilet articles in specialised stores	-6.7	-7.1	-7.4	-11.4	-7.1	-0.5
Retail sale via mail order houses or via Internet	27.8	11.3	7.0	4.5	4.3	6.9
recuir sale via man order nouses of via internet	27.0	11.5	7.0	1.5	1.5	0.7
Retail sale of automotive fuel in specialised stores	6.9	3.6	6.9	1.6	-6.4	-1.0

¹ Working day adjusted.





Table 3
Turnover Indices in 'Retail trade, except of motor vehicles and motorcycles' at constant prices
(Seasonally adjusted, 2015 = 100)

	2018						201	19					
Economic activities	XII	I	II	III	IV	V	VI	VII	VIII	IX	X	XI	XII
Retail trade, except of motor vehicles and motorcycles	118.1	117.6	116.9	117.1	117.6	117.2	118.4	119.2	118.9	118.9	119.1	120.6	121.5
Retail sale of food, beverages and tobacco	121.0	110.8	108.8	110.2	118.6	118.0	119.9	121.0	121.3	121.4	121.9	123.2	123.0
Retail sale in non- specialised stores with food, beverages or tobacco predominating	122.2	110.4	108.2	109.7	118.9	118.5	120.7	121.6	122.0	122.1	122.5	124.0	123.3
Retail sale of food, beverages and tobacco in specialised stores	112.4	114.3	113.0	114.0	116.5	114.9	114.2	116.5	115.8	116.2	117.5	121.0	122.5
Retail sale of non-food products (except fuel)	120.9	122.1	121.6	122.4	122.3	121.1	122.1	123.5	122.8	123.1	124.8	127.8	129.2
of which:													
Other retail sale in non- specialised stores	110.1	125.1	126.1	125.1	123.1	121.9	122.6	123.7	124.0	125.4	126.4	125.3	125.0
Retail sale of textiles, clothing, footwear and leather goods in specialised stores	122.3	123.5	124.2	122.5	116.2	121.1	122.9	124.8	126.2	127.9	130.1	131.1	129.0
Retail sale of audio and video equipment; hardware, paints and glass; electrical household appliances, etc. in specialised stores	110.2	140.7	133.5	130.0	126.4	124.2	124.9	124.6	124.0	124.1	126.8	135.7	134.6
Retail sale of computers, peripheral units and software; telecommunications equipment, etc. in specialised stores	97.9	108.9	109.5	113.0	111.5	110.6	106.2	114.6	110.1	108.3	112.3	114.3	111.4
Dispensing chemist; retail sale of medical and orthopaedic goods, cosmetic and toilet articles in specialised stores	145.3	126.4	119.7	119.9	122.1	123.6	122.4	125.2	125.4	125.0	124.8	130.1	138.2
Retail sale via mail order houses or via Internet	176.7	175.9	173.5		181.6	180.7	178.2	194.4	180.2	178.4	181.7	183.6	188.6
Retail sale of automotive fuel in specialised stores	113.3	112.7	112.2	110.5	106.8	109.5	109.2	110.1	109.4	109.4	106.7	104.8	109.7





Table 4

Turnover Indices in 'Retail trade, except of motor vehicles and motorcycles' at constant prices (Working day adjusted, 2015 = 100)

	2016	2017	2018	8 2019											
Economic activities	XII	XII	XII	I	II	Ш	IV	V	VI	VII	VIII	IX	X	XI	XII
Retail trade, except of motor vehicles and motorcycles	120.5	127.0	130.7	102.6	96.4	111.6	113.2	118.1	120.3	129.4	130.4	122.2	123.1	123.6	137.7
Retail sale of food, beverages and tobacco Retail sale in non- specialised stores with	119.9	128.3	131.7	103.3	95.0	108.4	115.6	120.2	123.6	131.0	133.8	120.1	121.0	120.0	134.4
food, beverages or tobacco predominating Retail sale of food, beverages and tobacco in specialised stores	119.8 117.0	127.7 129.0	133.2 116.8	102.8	94.3 97.1	107.7 111.1	115.1		123.8 118.5	131.0 127.2	133.5 132.8	120.4 114.8	121.5 113.9	120.0 116.2	134.6 129.6
Retail sale of non-food products (except fuel) of which:	132.0	138.9	139.0	104.9	99.9	116.2	117.3	121.0	121.0	130.0	130.1	127.0	130.9	136.6	152.9
Other retail sale in non-specialised stores Retail sale of textiles, clothing, footwear and leather goods in	117.9	129.2	124.2	101.9	98.7	118.3	113.6	123.2	125.6	142.6	144.5	131.9	124.9	125.7	138.7
specialised stores Retail sale of audio and video equipment; hardware, paints and glass; electrical household appliances, etc. in specialised	134.4	147.2	155.6	100.7	93.5	116.3	112.2	122.2	123.3	127.5	128.3	144.4	134.8	142.3	164.2
stores Retail sale of computers, peripheral units and software; telecommunications equipment, etc. in	136.5	144.3	139.7	91.9	91.0	113.6	121.4	126.0	131.1	137.6	138.0	136.9	147.8	159.6	169.6
specialised stores Dispensing chemist; retail sale of medical and orthopaedic goods, cosmetic and	134.0	134.5	113.9	93.9	89.0	105.4	106.1	109.5	108.1	122.4	119.5	113.4	115.3	118.7	128.8
toilet articles in specialised stores Retail sale via mail order houses or via Internet		129.4	156.1									117.4			
Retail sale of automotive fuel in specialised stores	95.5	199.6 97.7	227.8 110.3	97.1	91.7	105.9						169.9 116.1			

^{2 &}quot;P. Volov" Str., 1038 Sofia, Bulgaria, tel. (+359 2) 9875 111, www.nsi.bg, e-mail: info@nsi.bg