

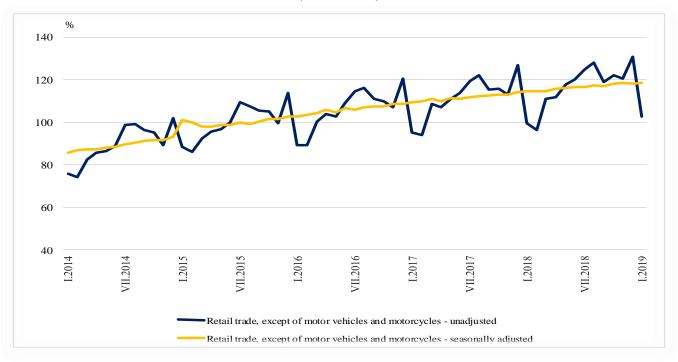


### TURNOVER INDICES IN 'RETAIL TRADE, EXCEPT OF MOTOR VEHICLES AND MOTORCYCLES' IN JANUARY 2019<sup>1, 2</sup>

According to the preliminary seasonally adjusted data<sup>3</sup> in January 2019 the turnover in 'Retail trade, except of motor vehicles and motorcycles' at constant prices increased by 0.4% compared to the previous month.

In January 2019, the working day adjusted<sup>4</sup> turnover in 'Retail trade, except of motor vehicles and motorcycles' marked rise from 3.2% in comparison with the same month of the previous year.

Figure 1. Turnover Indices in 'Retail trade, except of motor vehicles and motorcycles' (2015 = 100)



<sup>&</sup>lt;sup>1</sup> Data for January 2019 are preliminary.

The monthly turnover indices reflect the short-term changes in the value of this indicator between two compared periods at constant prices. The information may be used to assess the current situation and the trends in the development of the trade sector as well as for short-term forecasts. In order to calculate the indices trade enterprises are observed by using a representative sample that forms about 70% of the annual receipts of the observed aggregate. The monthly turnover indices are calculated with 2015 as a base year.

3 Second adjustment is a statistical method with a living and the contraction of the contr

<sup>&</sup>lt;sup>3</sup> Seasonal adjustment is a statistical method, which eliminates the seasonal component of time series.

<sup>&</sup>lt;sup>4</sup> Working day adjustment is an adjustment for variations caused by calendar effects, different number of calendar and working days in the months, national holydays and outliers (for example the presence of more non-working days in May could contribute to the decline in the retail trade).

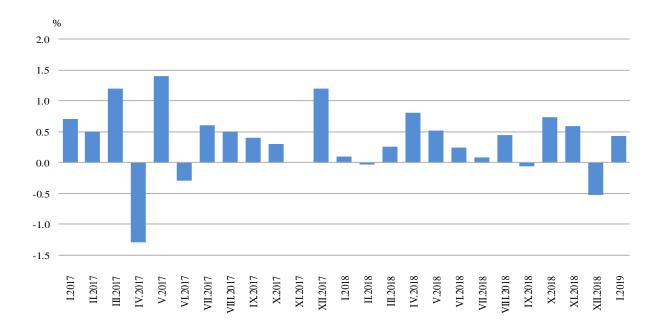




#### Monthly changes

In January 2019 compared to the previous month, more significant growth of turnover was observed in the 'Retail sale of audio and video equipment; hardware, paints and glass; electrical household appliances' by 18.7%, in the 'Retail sale in non-specialised stores' by 13.2% and in the 'Retail sale of computers, peripheral units and software; telecommunications equipment' by 10.8%. The biggest decline was noted in the 'Dispensing chemist; retail sale of medical and orthopaedic goods, cosmetic and toilet articles' - 11.8%.

Figure 2. Change of turnover in 'Retail trade, except of motor vehicles and motorcycles' compared to the previous month (Seasonally adjusted)



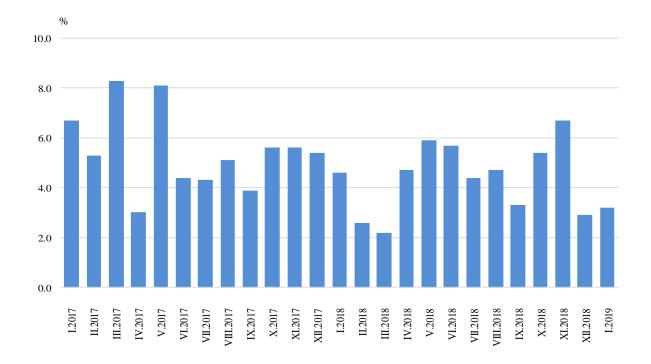




#### **Annual changes**

In January 2019 compared to the same month of 2018, **the turnover** increased more significantly in the 'Retail sale of audio and video equipment; hardware, paints and glass; electrical household appliances' by 19.0%, in the 'Retail sale via mail order houses or via Internet' by 13.7% and in the 'Retail sale in non-specialised stores' by 10.6%. Decrease was registered in the 'Retail sale of food, beverages and tobacco' - 3.0% and in the 'Retail sale of computers, peripheral units and software; telecommunications equipment' - 2.0%.

Figure 3. Change of turnover in 'Retail trade, except of motor vehicles and motorcycles' compared to the same month of the previous year (Working day adjusted)







#### Annex

Table 1

# Change of turnover in 'Retail trade, except of motor vehicles and motorcycles' at constant prices compared to the previous month<sup>1</sup>

(Per cent

		(P	er cent)			
Economic activities		2019				
Economic activities	VIII	IX	X	XI	XII	I
Retail trade, except of motor vehicles and motorcycles	0.4	-0.1	0.7	0.6	-0.5	0.4
Retail sale of food, beverages and tobacco	0.3	-0.2	0.2	0.4	-1.0	-1.0
Retail sale in non-specialised stores with food, beverages or tobacco predominating	0.6	-0.2	0.9	1.3	-1.8	-8.4
Retail sale of food, beverages and tobacco in specialised stores	0.8	-1.1	1.2	0.5	-1.7	2.2
Retail sale of non-food products (except fuel) of which:	0.6	0.1	0.9	0.6	-1.2	1.7
Other retail sale in non-specialised stores	0.6	0.9	1.0	0.7	-9.6	13.2
Retail sale of textiles, clothing, footwear and leather goods in specialised stores	-2.0	3.8	-1.7	4.8	-1.9	1.4
Retail sale of audio and video equipment; hardware, paints and glass; electrical household appliances, etc. in specialised stores	1.2	0.9	2.2	-0.2	-11.7	18.7
Retail sale of computers, peripheral units and software; telecommunications equipment, etc. in specialised stores	3.5	-3.7	-0.9	1.0	-6.3	10.8
Dispensing chemist; retail sale of medical and orthopaedic goods, cosmetic and toilet articles in specialised stores	0.3	0.4	4.1	-0.5	3.5	-11.8
Retail sale via mail order houses or via Internet	1.1	1.8	4.5	0.7	1.8	0.2
Retail sale of automotive fuel in specialised stores	2.2	-2.5	2.9	3.0	4.4	-0.3

 $<sup>^{1}</sup>$  Seasonally adjusted.





Table 2

# Change of turnover in 'Retail trade, except of motor vehicles and motorcycles' at constant prices compared to the same month of the previous year<sup>1</sup>

(Per cent)

					(P	er cent)
E a marria a attritica		2019				
Economic activities	VIII	IX	X	XI	XII	I
Retail trade, except of motor vehicles and	•	•	•			
motorcycles		3.3	5.4	<b>6.7</b>	2.9	3.2
Retail sale of food, beverages and tobacco	9.0	7.2	7.6	8.6	2.6	-3.0
Retail sale in non-specialised stores with food, beverages or tobacco predominating	10.8	9.2	9.3	10.6	4.3	-3.8
Retail sale of food, beverages and tobacco in						
specialised stores	-2.5	-6.3	-4.0	-4.7	-9.5	3.8
Retail sale of non-food products (except fuel)	3.4	3.7	6.2	5.7	0.1	6.2
of which:						
Other retail sale in non-specialised stores	-0.9	1.2	3.9	4.9	-3.9	10.6
Retail sale of textiles, clothing, footwear and leather goods in specialised stores	-1.2	6.7	2.9	8.7	5.7	9.8
Retail sale of audio and video equipment; hardware, paints and glass; electrical household appliances, etc. in specialised stores	6.0	5.7	10.8	5.4	-3.2	19.0
Retail sale of computers, peripheral units and software; telecommunications equipment, etc. in specialised stores	-0.1	-2.3	-5.7	-5.3	-15.3	-2.0
Dispensing chemist; retail sale of medical and orthopaedic goods, cosmetic and toilet articles in	12.0	12.0	17.1	15.3	20.7	4.5
specialised stores						
Retail sale via mail order houses or via Internet	6.9	6.5	18.5	15.9	14.1	13.7
Retail sale of automotive fuel in specialised stores	-0.4	-5.0	-0.9	5.5	12.9	9.4

<sup>&</sup>lt;sup>1</sup> Working day adjusted.





Table 3
Turnover Indices in 'Retail trade, except of motor vehicles and motorcycles'
at constant prices
(Seasonally adjusted, 2015 = 100)

	(Seasonally adjusted, 2015 = 100)												2019
Economic activities	2018												
	I	II	III	IV	V	VI	VII	VIII	IX	X	XI	XII	I
Retail trade, except of motor vehicles and motorcycles	114.5	114.5	114.8	115.7	116.3	116.6	116.7	117.2	117.1	118.0	118.7	118.1	118.6
Retail sale of food, beverages and tobacco	117.2	117.4	118.6	118.4	119.8	120.3	119.9	120.3	120.0	120.2	120.6	119.4	118.2
Retail sale in non- specialised stores with food, beverages or tobacco predominating	115.5	116.6	118.7	118.0	120.8	121.9	121.3	122.0	121.8	122.8	124.5	122.2	112.0
Retail sale of food, beverages and tobacco in specialised stores	110.7	110.4	112.1	111.9	114.3	113.7	112.7	113.6	112.4	113.8	114.4	112.4	114.8
Retail sale of non-food products (except fuel)	117.0	117.7	118.1	119.1	119.4	119.8	119.7	120.4	120.6	121.6	122.3	120.9	122.9
of which: Other retail sale in non- specialised stores	116.1	115.0	115.8	117.2	117.7	117.5	117.9	118.7	119.7	121.0	121.8	110.1	124.6
Retail sale of textiles, clothing, footwear and leather goods in specialised stores	113.2	114.2	116.5	117.3	116.7	119.0	119.0	116.6	121.1	119.0	124.7	122.3	124.0
Retail sale of audio and video equipment; hardware, paints and glass; electrical household appliances, etc. in specialised stores	113.8	115.4	115.8	116.7	118.3	118.6	119.9	121.4	122.4	125.1	124.9	110.2	130.9
Retail sale of computers, peripheral units and software; telecommunications equipment, etc. in specialised stores	111.6	105.6	102.1	107.6	108.0	107.3	104.6	108.3	104.3	103.3	104.4	97.9	108.4
Dispensing chemist; retail sale of medical and orthopaedic goods, cosmetic and toilet articles in specialised stores	123.0	130.1	132.9	128.0	131.1	134.6	134.7	135.0	135.5	141.1	140.4	145.3	128.2
Retail sale via mail order houses or via Internet	156.5	146.4	155.8	157.9	156.0	157.3	160.2	162.0	164.9	172.3	173.5	176.7	177.0
Retail sale of automotive fuel in specialised stores	104.8	99.4	98.8	102.9	104.4	102.6	102.8	105.0	102.4	105.4	108.6	113.3	113.0





Table 4

## Turnover Indices in 'Retail trade, except of motor vehicles and motorcycles' at constant prices (Working day adjusted, 2015 = 100)

T	2016	2017	2018										2019		
<b>Economic activities</b>	I	I	I	II	III	IV	V	VI	VII	VIII	IX	X	XI	XII	Ι
Retail trade, except of motor vehicles and motorcycles	89.1	95.1	99.4	96.4	111.0	111.9	117.7	120.2	124.7	127.9	119.1	122.0	120.6	130.7	102.6
Retail sale of food, beverages and tobacco Retail sale in non- specialised stores with food, beverages or	99.5	101.3	106.4	103.1	118.5	115.4	123.6	124.7	129.4	132.6	118.6	121.2	117.5	131.7	103.3
tobacco predominating Retail sale of food, beverages and tobacco in specialised stores	98.4 105.1	101.2 98.7	106.8	103.6 95.8	119.0 111.1	115.7	124.0 116.4	124.9 120.1	129.9 121.4	132.5 129.6	119.1 111.7	122.2	118.3	133.2 116.8	102.8
Retail sale of non-food products (except fuel) of which:	85.5	94.5	98.6	97.9	112.5	114.1	119.3	122.3	124.3	127.5	124.5	128.7	129.1	139.0	104.7
Other retail sale in non-specialised stores Retail sale of textiles, clothing, footwear and	86.7	87.6	92.2	88.6	106.8	108.0	121.2	125.7	138.8	140.6	128.3	117.5	119.3	124.2	101.9
leather goods in specialised stores Retail sale of audio and video equipment; hardware, paints and glass; electrical household appliances, etc. in specialised	89.3	102.1	91.8	86.9	107.1	117.3	118.9	118.9	120.7	118.2	135.5	123.3	132.7	155.6	100.7
stores Retail sale of computers, peripheral units and software; telecommunications	75.4	73.0	77.3	81.4	102.6	111.0	120.9	123.3	127.0	130.6	128.4	140.1	139.2	139.7	91.9
equipment, etc. in specialised stores Dispensing chemist; retail sale of medical and orthopaedic goods, cosmetic and tollet	75.2	89.5	95.8	86.3	94.3	102.0	105.4	112.1	109.7	117.2	110.8	106.9	107.9	113.9	93.9
articles in specialised stores Retail sale via mail order houses or via Internet	104.4	116.4 150.8	124.1 159.4	130.8 142.7	142.2 156.6						126.8 158.8	141.8		156.1 227.8	129.7 181.3
Retail sale of automotive fuel in specialised stores	80.1	85.1	88.8	81.0	93.9							109.1			97.1