

TURNOVER INDICES IN 'RETAIL TRADE, EXCEPT OF MOTOR VEHICLES AND MOTORCYCLES' IN SEPTEMBER 2018^{1, 2}

According to the preliminary seasonally adjusted data³ in September 2018 the turnover in **'Retail trade,** except of motor vehicles and motorcycles' at constant prices increased by 0.3% compared to the previous month.

In September 2018, the working day adjusted⁴ turnover in '**Retail trade, except of motor vehicles and motorcycles**' marked rise from 4.6% in comparison with the same month of the previous year.

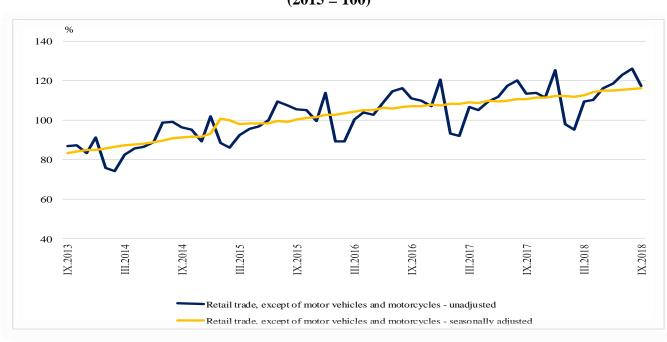


Figure 1. Turnover Indices in 'Retail trade, except of motor vehicles and motorcycles' (2015 = 100)

¹ Data for September 2018 are preliminary.

 $^{^2}$ The monthly turnover indices reflect the short-term changes in the value of this indicator between two compared periods at constant prices. The information may be used to assess the current situation and the trends in the development of the trade sector as well as for short-term forecasts. In order to calculate the indices trade enterprises are observed by using a representative sample that forms about 70% of the annual receipts of the observed aggregate. The monthly turnover indices are calculated with 2015 as a base year.

³ Seasonal adjustment is a statistical method, which eliminates the seasonal component of time series.

⁴ Working day adjustment is an adjustment for variations caused by calendar effects, different number of calendar and working days in the months, national holydays and outliers (for example the presence of more non-working days in May could contribute to the decline in the retail trade).



Monthly changes

In September 2018 compared to the previous month growth of turnover was observed in the 'Retail sale of textiles, clothing, footwear and leather goods' by 3.9%, in the 'Retail sale via mail order houses or via Internet' by 2.3%, in the 'Dispensing chemist; retail sale of medical and orthopaedic goods, cosmetic and toilet articles' by 1.2%, in the 'Retail sale in non-specialised stores' by 0.7% and in the 'Retail sale of audio and video equipment; hardware, paints and glass; electrical household appliances' by 0.6%. Decrease was noted in the 'Retail sale of automotive fuel' - 2.7% and in the 'Retail sale of computers, peripheral units and software; telecommunications equipment' - 1.2%.

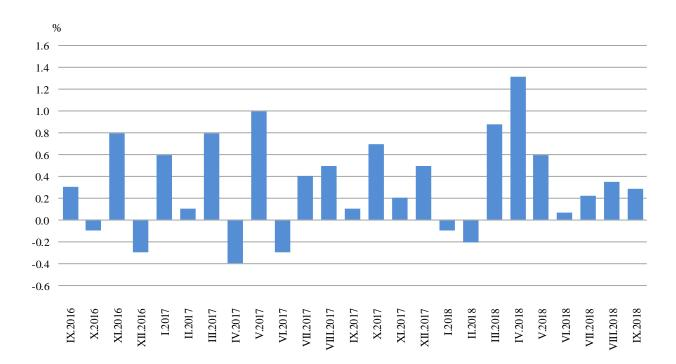


Figure 2. Change of turnover in 'Retail trade, except of motor vehicles and motorcycles' compared to the previous month (Seasonally adjusted)



Annual changes

In September 2018 compared to the same month of 2017, **the turnover** increased more significantly in the 'Dispensing chemist; retail sale of medical and orthopaedic goods, cosmetic and toilet articles' by 12.5%, in the 'Retail sale of audio and video equipment; hardware, paints and glass; electrical household appliances' by 7.0%, in the 'Retail sale of food, beverages and tobacco' by 6.8% and in the 'Retail sale of textiles, clothing, footwear and leather goods' by 6.2%. Decline was registered in the 'Retail sale of automotive fuel' - 3.8%, and in the 'Retail sale of computers, peripheral units and software; telecommunications equipment' - 0.5%.

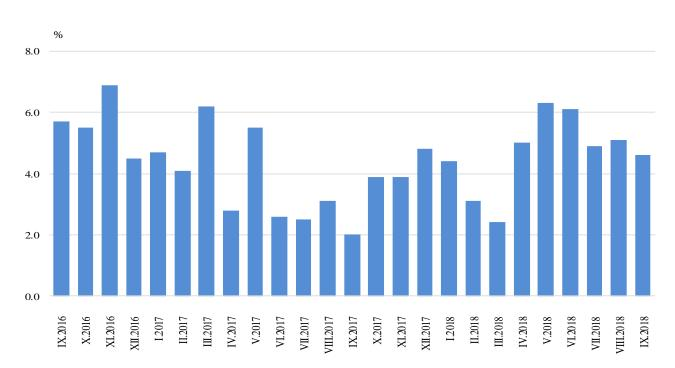


Figure 3. Change of turnover in 'Retail trade, except of motor vehicles and motorcycles' compared to the same month of the previous year (Working day adjusted)



Annex

Table 1

~

Change of turnover in 'Retail trade, except of motor vehicles and motorcycles' at constant prices compared to the previous month¹

					(Pe	er cent)					
Economic activities	2018										
Economic activities	IV	V	VI	VII	VIII	IX					
Retail trade, except of motor vehicles and motorcycles	1.3	0.6	0.1	0.2	0.3	0.3					
Retail sale of food, beverages and tobacco	0.8	2.1	0.6	0.0	-0.1	-0.3					
Retail sale in non-specialised stores with food, beverages or tobacco predominating	0.5	2.4	1.1	0.0	0.0	-0.1					
Retail sale of food, beverages and tobacco in specialised stores	1.2	0.7	-1.6	-0.7	-0.8	-1.5					
Retail sale of non-food products (except fuel) of which:	1.1	0.3	-0.1	0.0	1.0	0.8					
Other retail sale in non-specialised stores	1.1	-1.0	-1.1	-0.1	1.2	0.7					
Retail sale of textiles, clothing, footwear and leather goods in specialised stores	0.2	0.1	2.0	-1.0	-1.2	3.9					
Retail sale of audio and video equipment; hardware, paints and glass; electrical household appliances, etc. in specialised stores	1.4	0.4	-0.6	1.0	1.1	0.6					
Retail sale of computers, peripheral units and software; telecommunications equipment, etc. in specialised stores	6.0	-0.5	-0.3	-1.8	2.1	-1.2					
Dispensing chemist; retail sale of medical and orthopaedic goods, cosmetic and toilet articles in specialised stores	-2.5	2.0	2.6	-0.3	-0.4	1.2					
Retail sale via mail order houses or via Internet	1.7	-2.8	-0.2	0.6	1.4	2.3					
Retail sale of automotive fuel in specialised stores	5.2	-0.4	-2.7	0.1	0.2	-2.7					

¹ Seasonally adjusted.



Table 2

Change of turnover in 'Retail trade, except of motor vehicles and motorcycles' at constant prices compared to the same month of the previous year¹

-		-			(Pe	er cent)
Economic activities			201	8		
Economic activities	IV	V	VI	VII	VIII	IX
Retail trade, except of motor vehicles and motorcycles	5.0	6.3	6.1	4.9	5.1	4.6
Retail sale of food, beverages and tobacco	7.0	10.5	11.3	9.6	9.0	6.8
Retail sale in non-specialised stores with food, beverages or tobacco predominating	7.9	11.2	13.0	11.5	10.7	8.8
Retail sale of food, beverages and tobacco in specialised stores	0.6	3.2	-0.1	-2.4	-2.4	-5.5
Retail sale of non-food products (except fuel)	4.5	4.3	4.4	2.5	3.4	5.4
of which:						
Other retail sale in non-specialised stores	3.3	3.1	-0.4	-1.1	-1.3	2.5
Retail sale of textiles, clothing, footwear and leather goods in specialised stores	-4.3	-6.7	2.8	3.7	-1.1	6.2
Retail sale of audio and video equipment; hardware, paints and glass; electrical household appliances, etc. in specialised stores	4.9	8.5	4.5	4.3	6.4	7.0
Retail sale of computers, peripheral units and software; telecommunications equipment, etc. in specialised stores	3.1	-1.0	-2.3	-6.0	-0.6	-0.5
Dispensing chemist; retail sale of medical and orthopaedic goods, cosmetic and toilet articles in specialised stores	9.1	10.3	15.6	14.0	11.8	12.5
Retail sale via mail order houses or via Internet	16.3	5.5	6.5	13.4	6.4	5.7
Retail sale of automotive fuel in specialised stores	0.9	1.0	-1.8	-0.7	-1.0	-3.8

¹ Working day adjusted.



Table 3

Turnover Indices in 'Retail trade, except of motor vehicles and motorcycles' at constant prices

(Seasonally adjusted, 2015 = 100)													
		<u>(1) Cas</u> 20		auju	sicu, z	-015 -	- 100)		2018				
Economic activities	IX	X	XI	XII	Ι	II	III	IV	V	VI	VII	VIII	IX
Retail trade, except of motor vehicles and motorcycles	110.5	111.3	111.6	112.2	112.0	111.8	112.8	114.3	115.0	115.0	115.3	115.7	116.0
Retail sale of food, beverages and tobacco	113.8	115.4	116.6	117.2	116.4	118.0	119.2	120.2	122.7	123.4	123.4	123.4	123.0
Retail sale in non- specialised stores with food, beverages or tobacco predominating	112.7	114.9	115.9	116.6	115.9	117.9	119.6	120.2	123.1	124.4	124.4	124.4	124.3
Retail sale of food, beverages and tobacco in specialised stores	117.5	117.6	118.9	119.1	114.9	114.5	115.6	117.0	117.8	116.0	115.2	114.3	112.5
Retail sale of non-food products (except fuel)	117.4	118.0	118.5	119.0	118.6	118.5	118.8	120.1	120.4	120.3	120.3	121.6	122.5
of which:													
Other retail sale in non- specialised stores	120.2	121.2	122.2	122.2	118.0	117.0	119.4	120.8	119.7	118.4	118.2	119.6	120.5
Retail sale of textiles, clothing, footwear and leather goods in specialised stores	111.8	111.5	116.8	114.2	107.9	110.4	113.0	113.3	113.4	115.7	114.6	113.2	117.7
Retail sale of audio and video equipment; hardware, paints and glass; electrical household appliances, etc. in specialised stores	114.1	114.1	115.9	115.5	115.9	116.3	116.3	118.0	118.5	117.8	118.9	120.2	121.0
Retail sale of computers, peripheral units and software; telecommunications equipment, etc. in specialised stores	113.5	116.4	116.8	119.9	117.7	109.6	108.0	114.5	114.0	113.7	111.7	114.1	112.7
Dispensing chemist; retail sale of medical and orthopaedic goods, cosmetic and toilet articles in specialised stores	121.2	121.2	121.6	122.5	124.9	133.2	133.5	130.2	132.7	136.2	135.9	135.3	136.9
Retail sale via mail order houses or via Internet	126.1	121.0	125.1	128.2	125.7	117.9	128.3	130.5	126.9	126.7	127.4	129.2	132.2
Retail sale of automotive fuel in specialised stores	88.3	89.2	87.1	87.9	92.0	85.6	85.7	90.2	89.8	87.4	87.4	87.6	85.3



Table 4

Turnover Indices in 'Retail trade, except of motor vehicles and motorcycles' at constant prices (Working day adjusted, 2015 = 100)

Economic cotinitie	2015	2016		20	17		2018								
Economic activities	IX	IX	IX	Х	XI	XII	Ι	II	III	IV	V	VI	VII	VIII	IX
Retail trade, except of motor vehicles and motorcycles	104.9	110.9	113.1	114.5	111.1	125.0	97.9	95.2	108.9	111.3	115.8	118.2	123.6	125.7	118.4
Retail sale of food, beverages and tobacco Retail sale in non- specialised stores with	101.9	109.0	112.4	115.2	109.8	130.0	108.2	105.2	119.8	118.1	125.1	126.5	132.4	134.8	120.0
food, beverages or tobacco predominating Retail sale of food, beverages and tobacco	100.9	108.4	111.1	114.6	108.4	129.7	108.7	105.9	120.6	118.3	125.5	126.8	133.2	134.6	120.9
in specialised stores	105.4	109.5	119.7	117.3	115.3	129.7	101.1	97.2	111.5	112.6	117.5	120.8	123.5	131.1	113.1
Retail sale of non-food products (except fuel) of which:	105.6	112.1	120.7	122.6	123.0	139.7	99.0	98.9	112.8	116.3	120.2	123.0	125.9	128.1	127.3
Other retail sale in non-specialised stores Retail sale of textiles, clothing, footwear and leather goods in	105.2	114.5	128.9	115.8	116.1	131.6	93.8	90.7	108.3	111.5	123.1	127.6	142.3	142.6	132.1
specialised stores Retail sale of audio and video equipment; hardware, paints and glass; electrical household appliances, etc. in specialised	110.1	126.5	124.0	117.0	118.9	143.7	89.6	85.3	104.7	114.1	115.9	116.0	117.7	115.4	131.7
stores Retail sale of computers, peripheral units and software; telecommunications equipment, etc. in	108.7	111.0	121.4	126.8	133.1	145.2	77.3	82.1	102.9	112.5	121.5	123.5	127.5	131.2	130.0
specialised stores Dispensing chemist; retail sale of medical and orthopaedic goods, cosmetic and toilet articles in specialised	109.5	111.3	120.2	120.6	118.9	142.1	100.6	90.9	98.9	108.9	110.2	118.1	116.7	121.6	119.6
stores Retail sale via mail order houses or via	96.6	107.8	115.1	123.9	118.0	130.8	125.3	133.2	142.3	131.3	130.8	131.8	135.7	134.7	129.5
Internet	95.8	115.5	122.8	123.9	141.6	163.4	129.1	118.2	127.7	120.8	116.8	118.2	112.7	117.6	129.7
Retail sale of automotive fuel in specialised stores	109.1	111.6	97.5	95.1	87.2	83.0	76.2	69.1	79.7	87.4	88.2	91.7	101.7	102.9	93.7