

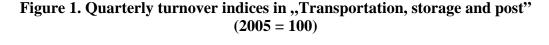


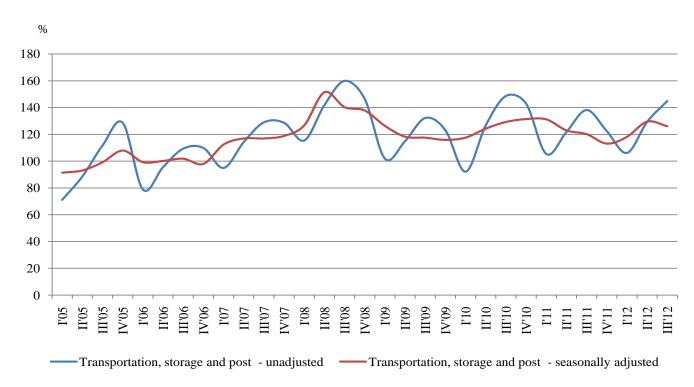
TURNOVER INDICES IN SERVICES IN THE THIRD QUARTER OF 20121

The turnover indices in services cover the activities included in sections "Transportation, storage and post", "Information and communication" and "Other business services".

Quarterly changes

According to preliminary data from the third quarter of 2012 the total turnover index for section "Transportation, storage and post", calculated on the basis of seasonally adjusted data decreased by 2.7% than the previous quarter. The decline was mainly due to the activities Land transport and Water transport, which decreased on the previous quarter by 7.9% and 7.6%, respectively. An increase was observed in division Postal and courier activities - 1.7%.





The total turnover index in section "Information and communication" decreased by 7.8% in comparison with the previous quarter. The highest decline was observed in Telecommunications - 10.3% and Motion picture, video and TV programme production, music publishing activities - 9.5%. An increase of index was registered in Publishing activities - 2.1%.

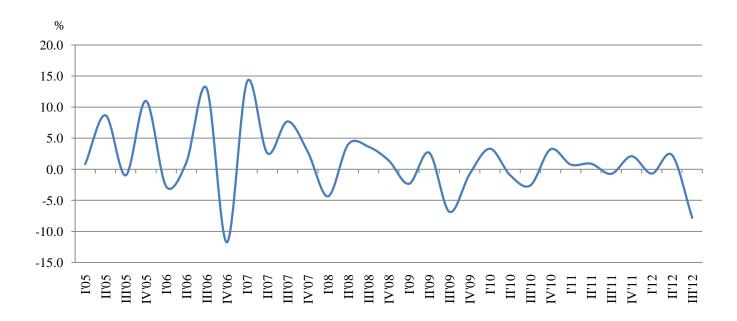
_

¹ Preliminary data.





Figure 2. Percentage change of turnover indices in "Information and communication" compared to the previous quarter (Seasonally adjusted)



In "Other business services" the highest increase in comparison with the previous quarter was observed in Activities of head offices; management consultancy activities - by 9.2% and Advertising and market research - by 4.8%

Annual changes

During the third quarter of 2012 the total turnover index, working day adjusted in section "Transportation, storage and post" increased by 3.3% compared to the same quarter of 2011. This increase was mainly due to the Land transport - by 9.8% and Postal and courier activities - by 8.7%. The reduction was observed in Water transport - by 21.4% and Air transport - by 15.1%.

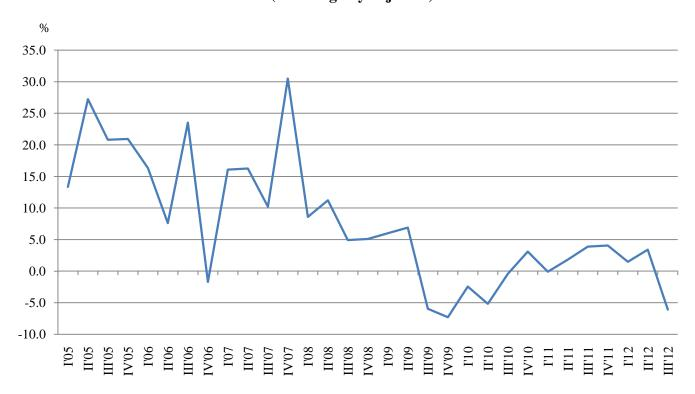
The total working day adjusted turnover index in section "Information and communication" fell by 6.1% compared to the corresponding quarter of 2011. The mainly decrease was in Publishing activities - by 18.7% and Information service activities - by 17.6%.

An increase of index was reported in Computer programming, consultancy and related activities by 8.5%.





Figure 3. Percentage change of the turnover index in "Information and communication" compared to the same quarter of the previous year (Working day adjusted)



In "Other business services" the biggest growth in comparison with the third quarter of 2011 was observed in Employment activities by 24.6%, in Travel agency, tour operator and other reservation service and related activities by 23.7% and in Activities of head offices; management consultancy activities by 22.1%.

Drop of index was reported in Advertising and market research by 21.3%.





Methodological notes

Seasonal adjustment is a statistical method, which eliminates the seasonal component of time series and it is particularly suitable for long-term comparisons and analysis of the data.

Working day adjustment is an adjustment for variations caused by calendar effects, different number of calendar and working days in the months, national holydays and outliers.

More methodological information on the quarterly survey and data for the period 2000-2012 could be found on NSI official web-site.

For Transport and Communications: (http://www.nsi.bg/otrasalen.php?otr=58)

For Services: (http://www.nsi.bg/otrasalen.php?otr=65).





Annex

Table 1 Percentage change of turnover indices in services¹ (Compared to the previous quarter)

Economic Activities	Eurostat	Quarters of 2011				Quarter of 2012 ²		
	code	I	II	III	IV	I	II	III
Transportation, storage and post - total	Н	-0.2	-6.3	-2.3	-5.9	4.4	9.6	-2.7
Land transport	H49	-3.2	-9.4	-2.7	-8.1	6.8	13.2	-1.4
Water transport	H50	4.7	-15.4	-11.7	1.4	-7.3	-8.6	-7.6
Air transport	H51	2.7	-0.1	-2.6	-5.8	-1.4	2.8	-7.9
Warehousing and support activities for transportation	H52	7.3	0.4	-0.4	-2.8	5.2	5.0	-4.8
Postal and courier activities	H53	1.4	1.7	1.8	1.8	-6.7	12.3	1.7
Information and communication	J	0.8	0.9	-0.7	2.1	-0.7	2.3	-7.8
Publishing activities	J58	-5.6	0.3	21.1	-14.0	6.0	-6.7	2.1
Motion picture, video and TV programme production,								
music publishing activities	J59	6.9	1.3	1.5	40.6	-24.4	-8.0	-9.5
Programming and broadcasting activities	J60	-0.4	0.5	-0.5	-2.1	-0.5	1.2	-2.0
Telecommunications	J61	-1.4	0.1	-5.0	0.3	0.5	-1.4	-10.3
Computer programming, consultancy and related activities	J62	5.0	4.1	2.7	7.9	0.5	11.8	-6.8
Information service activities	J63	9.8	-5.9	1.8	-11.8	-5.7	3.6	-3.6
Other bussiness services								
Activities of head offices; management consultancy								
activities	M69_702	0.5	-0.1	-0.9	-0.1	1.1	3.3	9.2
Architectural and engineering activities; technical testing								
and analysis	M71	-10.9	-6.0	-2.3	-4.7	-4.0	23.0	-4.9
Advertising and market research	M73	20.6	-4.2	0.0	2.6	-15.3	-11.1	4.8
Other professional, scientific and technical activities	M74	10.5	-28.5	8.4	8.1	-14.2	21.0	-5.1
Employment activities	N78	-28.6	0.2	-3.1	0.7	5.0	14.1	3.5
Travel agency, tour operator and other reservation service								
and related activities	N79	-22.0	-8.9	4.6	-25.6	61.5	-0.8	2.8
Security and investigation activities	N80	-0.5	1.2	1.6	2.2	3.4	-4.2	1.0
Cleaning activities	N812	1.1	1.0	-0.7	-0.5	1.1	8.3	0.2
Office administrative, office support and other business								
support activities	N82	0.3	0.8	5.5	-7.5	12.0	8.7	-4.2

¹ Seasonally adjusted.² Data are preliminary.





Table 2

Percentage change of turnover indices in services¹ (Compared to the same quarter of the previous year)

Economic Activities	Eurostat code	Quarters of 2011				Quarter of 2012 ²		
		I	II	III	IV	I	II	III
Transportation, storage and post - total	Н	12.1	0.3	-5.6	-16.4	-10.5	7.0	3.3
Land transport	H49	12.2	-4.5	-11.2	-23.4	-14.4	9.7	9.8
Water transport	H50	15.8	-7.6	-17.5	-20.8	-29.8	-24.6	-21.4
Air transport	H51	8.8	14.4	6.8	-16.0	-10.3	-0.3	-15.1
Warehousing and support activities for transportation	H52	13.0	8.8	1.9	3.7	2.4	7.7	1.2
Postal and courier activities	H53	7.8	7.2	7.3	6.8	-1.5	9.3	8.7
Information and communication	J	-0.1	1.8	3.9	4.1	1.5	3.4	-6.1
Publishing activities	J58	-21.0	-18.0	28.5	-2.8	10.7	0.9	-18.7
Motion picture, video and TV programme production,								
music publishing activities	J59	-9.7	-18.2	-12.2	56.2	8.7	6.2	-9.4
Programming and broadcasting activities	J60	1.5	0.9	57.0	-5.4	-0.8	-2.8	-5.5
Telecommunications	J61	-4.3	0.6	-4.3	-6.1	-3.9	-6.0	-10.7
Computer programming, consultancy and related activities	J62	11.9	12.3	9.5	24.1	15.3	27.2	8.5
Information service activities	J63	39.2	15.6	28.1	-7.6	-20.7	-10.2	-17.6
Other bussiness services								
Activities of head offices; management consultancy								
activities	M69_702	8.1	0.6	-5.4	-4.8	6.8	7.2	22.1
Architectural and engineering activities; technical testing								
and analysis	M71	-13.9	-20.2	-19.5	-21.1	-16.1	20.5	3.4
Advertising and market research	M73	48.1	29.0	30.4	21.7	-19.7	-22.3	-21.3
Other professional, scientific and technical activities	M74	63.0	-10.4	-15.4	-7.5	-28.2	25.8	6.0
Employment activities	N78	17.8	-6.3	-16.1	-33.4	7.6	29.1	24.6
Travel agency, tour operator and other reservation service								
and related activities	N79	28.6	12.3	0.3	-44.9	14.8	24.7	23.7
Security and investigation activities	N80	-2.4	0.0	0.9	2.2	11.8	-0.1	1.9
Cleaning activities	N812	2.5	6.8	0.7	-4.0	2.5	18.3	6.0
Office administrative, office support and other business								
support activities	N82	3.8	3.2	3.9	-3.0	11.8	23.3	5.4

Working day adjusted.Data are preliminary.





Table 3 Turnover indices in services – seasonally adjusted $(2005=100) \label{eq:2005}$

Economic Activities	Eurostat code	Quarters of 2011				Quarter of 2012 ¹		
	code	I	II	III	IV	I	II	III
Transportation, storage and post - total	Н	131.2	123.0	120.2	113.1	118.1	129.5	126.1
Land transport	H49	142.1	128.8	125.3	115.1	122.9	139.1	137.2
Water transport	H50	75.8	64.1	56.6	57.4	53.2	48.6	44.9
Air transport	H51	121.3	121.2	118.0	111.2	109.6	112.7	103.8
Warehousing and support activities for transportation	H52	116.1	116.6	116.1	112.8	118.7	124.6	118.6
Postal and courier activities	H53	196.4	199.8	203.3	207.0	193.2	217.0	220.7
Information and communication	J	140.3	141.6	140.6	143.5	142.5	145.8	134.4
Publishing activities	J58	78.1	78.3	94.8	81.5	86.4	80.6	82.3
Motion picture, video and TV programme production,								
music publishing activities	J59	142.2	144.0	146.2	205.6	155.4	142.9	129.3
Programming and broadcasting activities	J60	123.7	124.3	123.7	121.1	120.5	122.0	119.6
Telecommunications	J61	109.6	109.7	104.2	104.5	105.0	103.5	92.8
Computer programming, consultancy and related activities	J62	369.8	384.9	395.3	426.5	428.5	479.0	446.4
Information service activities	J63	1127.1	1061.0	1080.1	952.4	898.1	930.0	896.9
Other bussiness services								
Activities of head offices; management consultancy								
activities	M69_702	284.3	284.0	281.5	281.3	284.3	293.7	320.6
Architectural and engineering activities; technical testing								
and analysis	M71	202.4	190.3	186.0	177.3	170.2	209.3	199.0
Advertising and market research	M73	175.9	168.6	168.6	173.0	146.6	130.4	136.7
Other professional, scientific and technical activities	M74	403.0	288.0	312.2	337.4	289.6	350.5	332.6
Employment activities	N78	324.9	325.7	315.7	317.9	333.9	380.9	394.3
Travel agency, tour operator and other reservation service								
and related activities	N79	186.3	169.8	177.6	132.2	213.5	211.7	217.7
Security and investigation activities	N80	220.7	223.4	227.0	232.0	240.0	229.9	232.2
Cleaning activities	N812	257.1	259.7	257.9	256.5	259.3	280.7	281.2
Office administrative, office support and other business								
support activities	N82	238.5	240.3	253.6	234.6	262.8	285.7	273.6

¹ Data are preliminary.





 $Table\ 4$ $Turnover\ indices\ in\ services-working\ day\ adjusted$ (2005=100)

Economic Activities	Eurostat code	Quarters of 2011				Quarter of 2012 ¹		
	code	I	II	III	IV	I	II	III
Transportation, storage and post - total	Н	110.1	119.7	136.9	117.8	98.5	128.1	141.4
Land transport	H49	122.3	123.2	132.2	127.0	104.7	135.2	145.2
Water transport	H50	69.5	67.1	58.4	57.5	48.8	50.6	45.9
Air transport	H51	64.0	125.0	224.3	69.0	57.4	124.6	190.4
Warehousing and support activities for transportation	H52	98.3	114.7	131.3	117.1	100.7	123.5	132.9
Postal and courier activities	H53	194.5	194.2	195.4	222.4	191.5	212.3	212.4
Information and communication	J	130.3	137.9	137.9	161.3	132.2	142.7	129.5
Publishing activities	J58	69.3	78.1	100.0	85.9	76.7	78.8	81.3
Motion picture, video and TV programme production,								
music publishing activities	J59	132.6	139.6	129.9	249.7	144.1	148.3	117.7
Programming and broadcasting activities	J60	102.3	133.7	101.4	156.5	101.5	130.0	95.8
Telecommunications	J61	103.8	107.6	105.3	110.8	99.7	101.1	94.0
Computer programming, consultancy and related activities	J62	337.5	363.5	379.8	509.2	389.3	462.5	411.9
Information service activities	J63	1077.5	986.5	996.9	1137.2	854.1	886.1	821.1
Other bussiness services								
Activities of head offices; management consultancy								
activities	M69_702	258.2	284.4	253.5	315.9	275.8	304.8	309.5
Architectural and engineering activities; technical testing								
and analysis	M71	159.9	167.2	185.6	241.4	134.2	201.5	191.9
Advertising and market research	M73	141.9	188.4	144.3	222.1	113.9	146.4	113.5
Other professional, scientific and technical activities	M74	367.2	269.9	311.7	389.2	263.8	339.6	330.3
Employment activities	N78	331.7	313.9	325.5	295.6	356.9	405.1	405.5
Travel agency, tour operator and other reservation service								
and related activities	N79	96.8	164.8	317.2	93.2	111.1	205.5	392.4
Security and investigation activities	N80	195.2	224.7	235.0	241.3	218.2	224.4	239.4
Cleaning activities	N812	205.4	268.1	304.0	249.5	210.5	317.1	322.3
Office administrative, office support and other business								
support activities	N82	223.3	221.4	274.7	245.6	249.7	272.9	289.4

¹ Data are preliminary.