



BUILDING PERMITS ISSUED AND CONSTRUCTION OF NEW BUILDINGS STARTED IN THE FIRST QUARTER OF 2025

In the first quarter of 2025, the municipal authorities issued **building permits** for the construction of 2 084 residential buildings with 10 576 dwellings and 1 302 121 sq. m gross building area, 12 administrative buildings/offices with 3 724 sq. m gross building area and 1 080 other buildings with 612 722 sq. m gross building area.

As compared to the previous quarter, the issued building permits for residential buildings increased by 8.8%, their dwellings - by 7.3%, and the gross building area - by 18.0%. Building permits issued for administrative buildings have shown a decrease by 20.0% and their gross building area - by 89.3%. Issued building permits for other buildings fell by 8.9%, and their gross building area - by 2.5%.

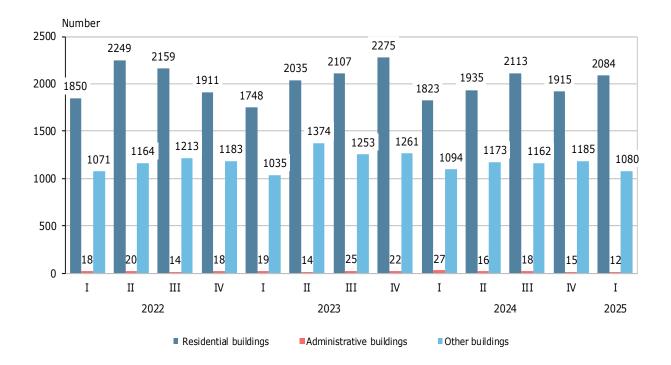


Figure 1. Building permits, issued for the construction of new buildings by type and by quarter

BUILDING PERMITS, ISSUED AND CONSTRUCTION OF NEW BUILDINGS STARTED IN THE FIRST QUARTER OF 2025

As compared to the first quarter of 2024, the issued building permits for new residential buildings increased by 14.3%, their dwellings - by 0.8%, and the gross building area - by 8.2%. The issued building permits for administrative and other types of buildings went down by 55.6% and 1.3%, respectively. At the same time, the gross building area of administrative buildings fell by 93.7%, while other buildings went up by 14.5%.

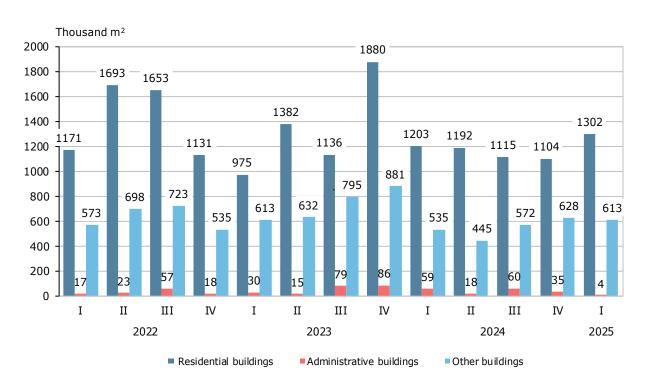


Figure 2. Building permits, issued for construction - gross building area by type of buildings and quarter

The highest number of building permits for new residential buildings was issued in the following districts: Plovdiv - 368, Sofia (stolitsa) - 349, Sofia - 228, Varna - 199 and Burgas - 126. Most dwellings are to be built in the districts: Sofia (stolitsa) - 3 089, Plovdiv - 2 476, Burgas - 1 236, Varna - 1 054, and Blagoevgrad - 486 (Annex, Table 1).

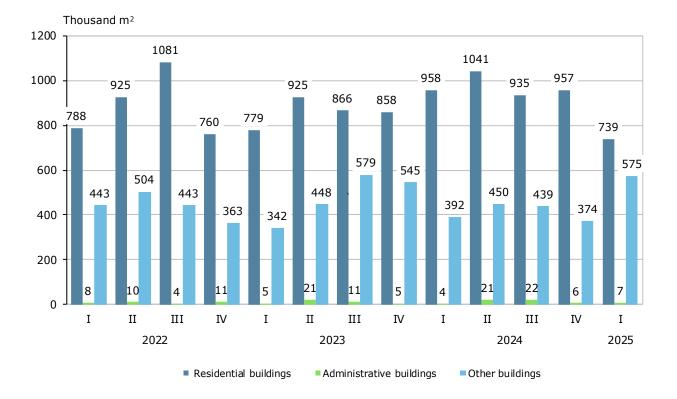
In the first quarter of 2025, **the construction** of 1 431 residential buildings with 6 090 dwellings and 738 912 sq. m gross building area, 12 administrative buildings/offices with 7 051 sq. m gross building area and 576 other buildings with 574 691 sq. m gross building area began.

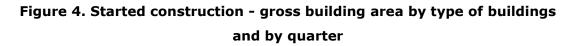
As compared to the previous quarter, the started residential buildings decreased by 7.0%, their dwellings - by 29.2%, and the gross building area - by 22.8%. The started administrative buildings and their gross building area registered a growth of 50.0% and 15.3%, respectively. The started other buildings were fewer by 4.0%, but with 53.9% larger gross building area.





As compared to the first quarter of 2024, the number of started new residential buildings increased by 3.0%, but their dwellings decreased by 33.0% and the gross building area - by 22.8%. The number of started administrative buildings went up by 100.0% and their gross building area - by 76.4%. The started other buildings rose by 4.7%, with 46.5% larger gross building area.





The construction of the highest number of new buildings was started in the following districts: Plovdiv - 289 residential buildings and 65 other buildings; Sofia - 158 residential buildings, 3 administrative buildings and 77 other buildings; Sofia (stolitsa) - 195 residential buildings and 12 other buildings; Burgas - 126 residential buildings and 39 other buildings (Annex, Table 2).

Methodological notes

The quarterly statistical survey of permits issued for construction collects information about building permits issued by municipal authorities as well as for the started construction of new buildings according to their type and gross building area. This information may be used as an indicator of the future construction activity of enterprises in the country.

Types of buildings are classified according to the Classification of types of construction (CC) and are divided into:

• Residential - buildings for which the useful floor area is mostly used for permanent residential habitation.

• Non-residential - buildings for various purposes, including:

- administrative - offices and buildings for administrative work of departments and other organizations and associations (representative buildings - banks, post offices, government department offices, conference and congress centres, low courts, municipalities);

- other buildings - buildings used for different activities: production, trade, transport, education, culture, sports, agriculture, health, recreation and facilities for a short stay (hotels, motels, rest houses, huts and others).

Gross building area - a sum of all floors' areas in external dimensions.

BUILDING PERMITS, ISSUED AND CONSTRUCTION OF NEW BUILDINGS STARTED IN THE FIRST QUARTER OF 2025

Annex

Table 1

Building permits, issued for the construction of new buildings in the first quarter of 2025

	Residential buildings			Administrative buildings		Other buildings	
Districts	Number	Number of dwellings	Gross building area - sq. m	Number	Gross building area - sq. m	Number	Gross building area - sq. m
Total	2084	10576	1302121	12	3724	1080	612722
Blagoevgrad	112	486	57323			62	20836
Burgas	126	1236	129025			35	53805
Varna	199	1054	144941	3	2034	40	96241
Veliko Tarnovo	37	75	13705	-	-	46	25827
Vidin	6	9	840	-	-	4	1968
Vratsa	16	123	14943			21	9056
Gabrovo	22	26	5712	-	-	15	6990
Dobrich	42	92	13616	-	-	21	9282
Kardzhali	29	77	11193	-	-	11	1157
Kyustendil	20	20	3692			24	2862
Lovech	30	85	9092	-	-	26	4640
Montana	13	13	1981	-	-	6	4941
Pazardzhik	79	244	26891	-	-	41	26060
Pernik	112	134	19851	-	-	35	25809
Pleven	35	76	11403	-	-	50	31931
Plovdiv	368	2476	342647			147	76267
Razgrad	13	13	2525	-	-	22	3020
Ruse	22	186	20898	-	-	81	38128
Silistra	3	3	793	-	-	21	4157
Sliven	27	29	4657	-	-	17	4456
Smolyan	7	25	3379	-	-	24	5362
Sofia	228	243	41462	-	-	95	72212
Sofia (stolitsa)	349	3089	327551			15	16862
Stara Zagora	82	371	41314			124	41276
Targovishte	14	38	4157	-	-	9	3715
Haskovo	54	187	23891			23	7203
Shumen	21	83	13577	-	-	48	10691
Yambol	18	83	11062	-	-	17	7968

`..' - Confidential data. `-' - No case.

Table 2

	Residential buildings			Administrative buildings		Other buildings	
Districts	Number	Number of dwellings	Gross building area - sq. m	Number	Gross building area - sq. m	Number	Gross building area - sq. m
Total	1431	6090	738912	12	7051	576	574691
Blagoevgrad	70	491	51063			31	30080
Burgas	126	974	95095	-	-	39	78878
Varna	125	637	71780	-	-	31	46842
Veliko Tarnovo	24	65	8173	-	-	13	12082
Vidin	6	10	1627			4	2851
Vratsa	9	23	3676			3	3116
Gabrovo	15	15	2672			4	7203
Dobrich	30	61	8889			3	12882
Kardzhali	21	142	11862	-	-	10	27597
Kyustendil	20	20	4655	-	-	13	890
Lovech	9	9	1183	-	-	13	5782
Montana	12	23	3907	-	-	5	13773
Pazardzhik	58	173	19983	-	-	39	10877
Pernik	65	85	15765			9	19916
Pleven	9	37	4551	-	-	11	7913
Plovdiv	289	1234	154557			65	40705
Razgrad	6	6	1157	-	-	10	1940
Ruse	14	84	11902	-	-	23	11619
Silistra	3	3	742	-	-	15	2945
Sliven	18	158	16479	-	-	13	12497
Smolyan	9	20	2307	-	-	12	1421
Sofia	158	221	33563	3	2462	77	146145
Sofia (stolitsa)	195	1005	143877			12	25542
Stara Zagora	68	391	42555	-	-	75	20183
Targovishte	5	5	799	-	-	5	1113
Haskovo	33	106	14817	-	-	12	10525
Shumen	17	33	3652	-	-	15	9039
Yambol	17	59	7624	-	-	14	10335

Building construction started in the first quarter of 2025

`..' - Confidential data. `-' - No case.