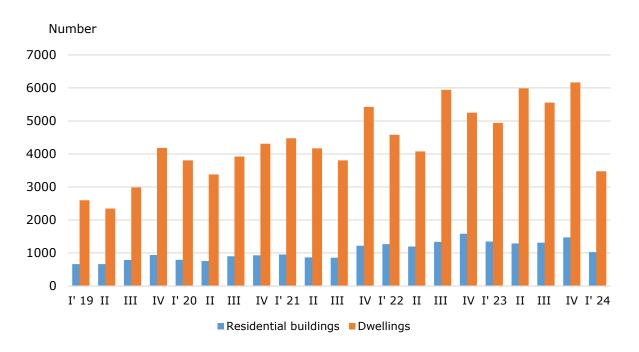




(PRELIMINARY DATA)

According to preliminary data¹ from the National Statistical Institute in the first quarter of 2024, the number of newly built residential buildings was 1 026, and the newly built dwellings in them were 3 475 (Annex, Table 1).

Figure 1. Newly built residential buildings and dwellings completed by quarters

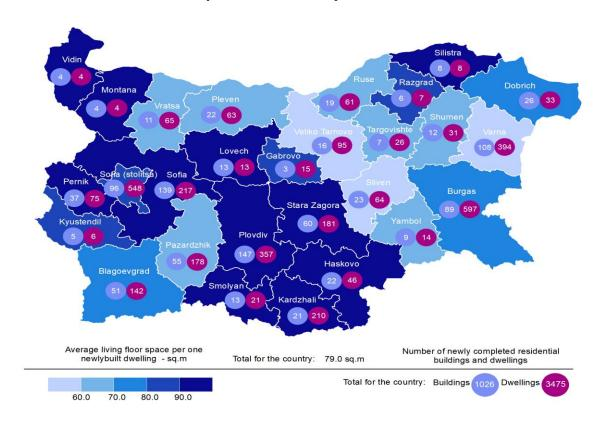


In the first quarter of 2024, 78.5% of the newly built residential buildings had steel-concrete construction, 16.0% had solid structure, 4.3% had 'other' and 1.2% had a panel construction. The highest is the relative share of houses (79.1%), followed by blocks of flats (12.9%).

The highest is the number of residential buildings built in the district of Plovdiv - 147 residential buildings with 357 dwellings, followed by district of Sofia - 139 residential buildings with 217 dwellings, and Varna - 108 buildings with 394 dwellings in them (Figure 2).

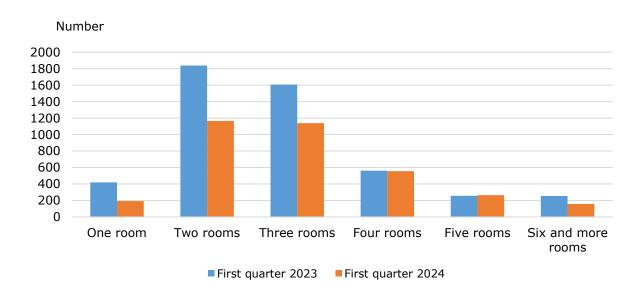
¹ Due to a change in the source of information for Sofia (stolitsa), data refer to districts of Vitosha, Vazrzhdane, Krasna polyana, Kremikovtsi, Nadezhda, Slatina and Studentski. Due to a refusal to provide information about newly built residential buildings on their territories, there are no data about the other administrative districts.

Figure 2. Newly built residential buildings and dwellings completed in the first quarter of 2024 by districts



The highest is the number of newly built dwellings with two rooms (33.6%), followed by the number of those with three rooms (32.8%), and the lowest is the number of dwellings with six and more rooms (4.5%) (Figure 3).

Figure 3. Newly built dwellings completed by number of rooms

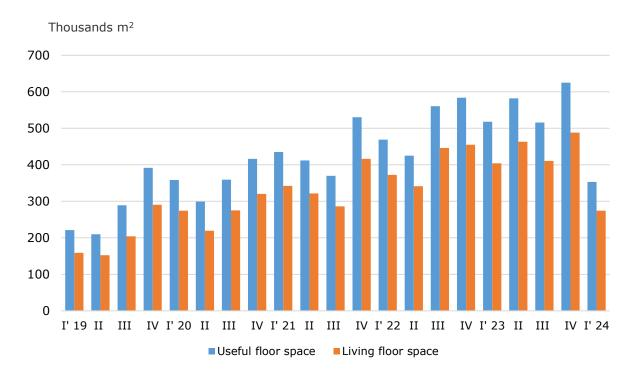


In the first quarter of 2024, the total useful space of newly built dwellings was 353.2 thousand sq. m, and the living floor space was 274.5 thousand sq. meters (Figure 4).

The **average useful floor** space of a newly built dwelling was 101.7 sq. meters.

The biggest average useful floor space of a newly built dwelling was recorded in the districts of Montana - 230.5 sq. m, and Silistra - 182.5 sq. m, and the smallest ones in Veliko Tarnovo - 69.0 sq. m, and Sliven - 75.1 sq. meters.

Figure 4. Total useful floor space and living floor space of newly built dwellings completed by quarters



Methodological notes

The statistical data about the newly built residential buildings and dwellings are prepared based on quarterly reports of the municipal administrations.

In the scope of the survey are newly built residential buildings with approved or valid usage licenses according to Regulation No. 2/31.07.2003 of the Ministry of Regional Development and Public Works.

Living floor space includes rooms and kitchens with over 4 sq. m of floor space.

Service floor space is the floor space of rooms and kitchens with less than 4 square meters of floor space, vestibules with a portal or other screen, corridors, bathrooms, toilets, larders, hanging closets and other service rooms, such as drying rooms, laundries or balconies regardless of their space.

The useful floor space of the dwelling is the sum of the living-floor space and the service floor space.

The average useful floor space is the ratio between the useful floor space and the number of dwellings.

Annex

| Districts | Newly co residential b dwellings - | uildings and | Useful floor area of newly built dwellings - sq. m | | | | | |
|-------------------------------|--|--------------|--|---|--|--|--|--|
| | Buildings | Dwellings | Total | Living floor space, incl. kitchens over 4 sq. m | Service floor space, incl. kitchens under 4 sq. m | | | |
| Total | 1026 | 3475 | 353238 | 274497 | 78741 | | | |
| Blagoevgrad | 51 | 142 | 13797 | 10486 | 3311 | | | |
| Burgas | 89 | 597 | 56290 | 42016 | 14274 | | | |
| Varna | 108 | 394 | 33848 | 23432 | 10416 | | | |
| Veliko Tarnovo | 16 | 95 | 6551 | 4617 | 1934 | | | |
| Vidin | 4 | 4 | 553 | 539 | 14 | | | |
| Vratsa | 11 | 65 | 5150 | 4134 | 1016 | | | |
| Gabrovo | 3 | 15 | 1896 | 1224 | 672 | | | |
| Dobrich | 26 | 33 | 3143 | 2523 | 620 | | | |
| Kardzhali | 21 | 210 | 22019 | 19497 | 2522 | | | |
| Kyustendil | 5 | 6 | 775 | 526 | 249 | | | |
| Lovech | 13 | 13 | 1697 | 1197 | 500 | | | |
| Montana | 4 | 4 | 922 | 580 | 342 | | | |
| Pazardzhik | 55 | 178 | 14465 | 11417 | 3048 | | | |
| Pernik | 37 | 75 | 8945 | 7440 | 1505 | | | |
| Pleven | 22 | 63 | 6509 | 4365 | 2144 | | | |
| Plovdiv | 147 | 357 | 46488 | 33153 | 13335 | | | |
| Razgrad | 6 | 7 | 972 | 625 | 347 | | | |
| Ruse | 19 | 61 | 5512 | 4128 | 1384 | | | |
| Silistra | 8 | 8 | 1460 | 920 | 540 | | | |
| Sliven | 23 | 64 | 4806 | 3575 | 1231 | | | |
| Smolyan | 13 | 21 | 2698 | 2288 | 410 | | | |
| Sofia | 139 | 217 | 26718 | 22303 | 4415 | | | |
| Sofia (stolitsa) ¹ | 96 | 548 | 52845 | 45313 | 7532 | | | |
| Stara Zagora | 60 | 181 | 21108 | 18282 | 2826 | | | |
| Targovishte | 7 | 26 | 2889 | 1777 | 1112 | | | |
| Haskovo | 22 | 46 | 6876 | 5218 | 1658 | | | |
| Shumen | 12 | 31 | 2955 | 1982 | 973 | | | |
| Yambol | 9 | 14 | 1351 | 940 | 411 | | | |

^{*}Preliminary data.

¹Due to a change in the source of information for Sofia (stolitsa), data refer to districts of Vitosha, Vazrzhdane, Krasna polyana, Kremikovtsi, Nadezhda, Slatina and Studentski. Due to a refusal to provide information about newly built residential buildings on their territories, the other administrative districts are not included in the press release.

Table 2

Newly built residentional buildings by type of building

(Number)

| | | | | | | | | | (Nulliber) | | | | |
|---|---------|---------|---------|---------|---------|---------|---------|---------|------------|---------|---------|---------|-----------|
| | 2021 | | | | 2022 | | | 2023 | | | 2024* | | |
| | I | II | III | IV | I | II | III | IV | I | II | III | IV | |
| | quarter | quarter | quarter | quarter | I quarter |
| Total | 052 | 867 | 050 | 1221 | 1271 | 1107 | 1336 | 1586 | 1345 | 1289 | 1211 | 1474 | 1026 |
| Total | 952 | 807 | 858 | 1221 | 12/1 | 1197 | 1330 | 1290 | 1345 | 1289 | 1311 | 1474 | 1026 |
| Houses | 683 | 642 | 632 | 918 | 1014 | 933 | 1053 | 1299 | 1083 | 995 | 978 | 1163 | 812 |
| Blocks of flats | 182 | 139 | 140 | 216 | 169 | 179 | 206 | 197 | 174 | 212 | 203 | 202 | 132 |
| Mixed buildings | 38 | 45 | 33 | 33 | 36 | 27 | 26 | 36 | 37 | 36 | 43 | 40 | 31 |
| Hostels | 1 | 2 | 2 | - | 1 | - | 1 | - | - | 2 | - | - | - |
| Country houses Buildings of institutional | 45 | 39 | 51 | 54 | 47 | 58 | 50 | 54 | 51 | 44 | 87 | 69 | 51 |
| households | 3 | - | - | - | 4 | - | - | - | - | - | - | - | - |

^{*} Preliminary data