



INDUSTRIAL PRODUCTION INDICES IN NOVEMBER 2017¹

According to the preliminary data the Industrial Production Index², seasonally adjusted³, increased by 0.3% in November 2017 as compared to October 2017.

In November 2017 working day adjusted⁴ Industrial Production Index rose by 1.7% in comparison with the same month of 2016.

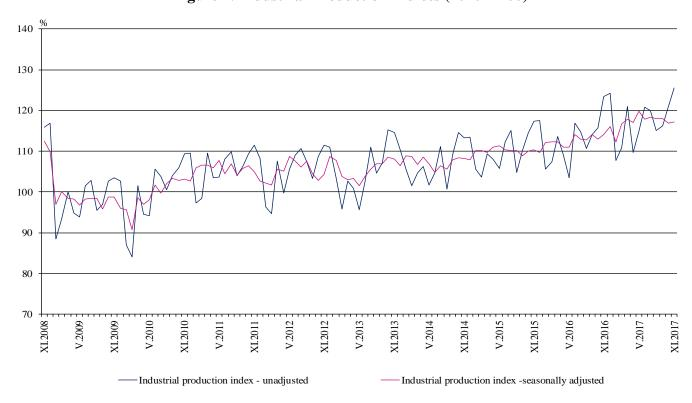


Figure 1. Industrial Production Indices (2010 = 100)

¹ November 2017 data are preliminary. The final data on Industrial Production and Turnover Indices for October 2017 can be found on the NSI website: http://www.nsi.bg/en.

² Monthly Industrial Production and Industrial turnover indices measure changes in production and turnover values of industrial enterprises. This information can be used to access the current economic development and for short-term forecasts. Indices do not measure the actual production level, it aims to measure the average change in value of production between two points of time Indices are compiled on the base of information collected through representative sampling survey on industrial enterprises. The sample covers enterprises with annual turnover more than 97% of total turnover in industry.

Industrial production indices are calculated at constant base year that is to say they are weighted with the structure of the value added at factor costs in the base year.

³ Seasonal adjustment is a statistical method, which eliminates the seasonal component of time series.

⁴ Working day adjustment is an adjustment for variations caused by calendar effects, different number of calendar and working days in the months, national holydays and outliers (for example the presence of more non-working days in May could contribute to the decline in the production in some activities).



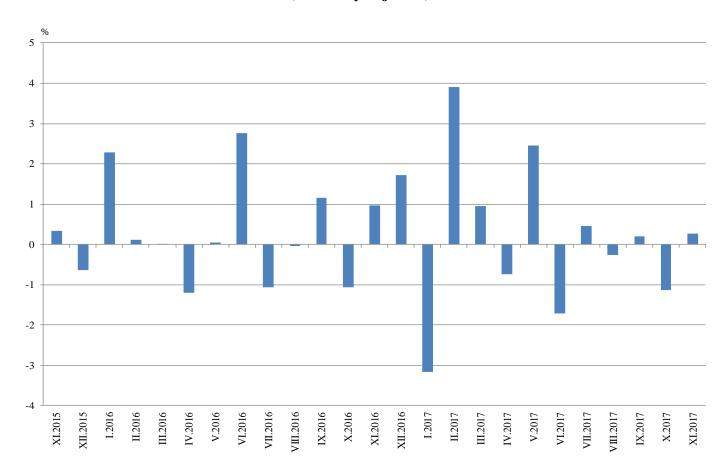


Monthly comparisons

In November 2017 as compared to October 2017, the seasonally adjusted Industrial Production Index rose in the electricity, gas, steam and air conditioning supply by 1.3% and in the manufacturing by 0.5%, while in the mining and quarrying industry production decreased by 3.3%.

The most significant production increases in the manufacturing were registered in the manufacture of other transport equipment by 18.2%, in the manufacture of basic pharmaceutical products and pharmaceutical preparations and in the repair and installation of machinery and equipment by 14.6%, in the manufacture of textiles and in the manufacture of wearing apparel by 5.2%. There were decreases in the manufacture of beverages by 7.5%, in the manufacture of fabricated metal products, except machinery and equipment by 5.7%, in the manufacture of tobacco products by 4.1%, in the manufacture of motor vehicles, trailers and semi-trailers by 2.3%.

Figure 2. Changes of Industrial Production Indices compared to the previous month (Seasonaly adjusted)





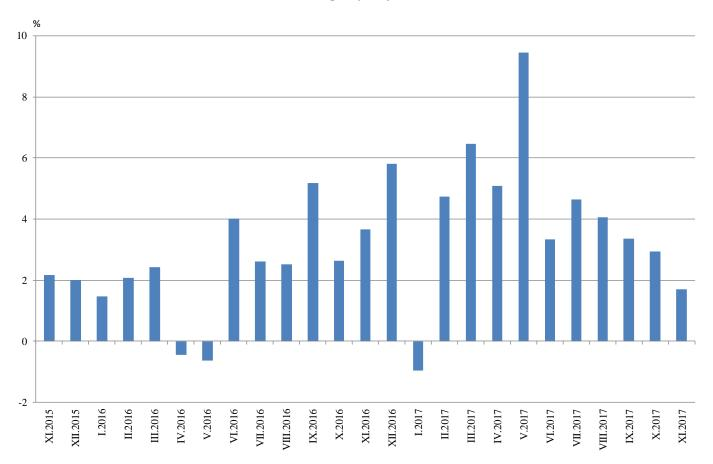


Annual comparisons

On annual basis in November 2017 Industrial Production Index calculated from working day adjusted data rose in the manufacturing by 4.6%, while the production fell in the mining and quarrying industry by 7.4% and in the electricity, gas, steam and air conditioning supply by 4.6%.

In the manufacturing, the more considerable increases compared to the same month of the previous year were registered in the manufacture of other transport equipment by 43.2%, in the manufacture of computer, electronic and optical products by 15.6%, in the manufacture of basic pharmaceutical products and pharmaceutical preparations by 14.1%, in the manufacture of chemicals and chemical products by 13.2%. Decreases were seen in the manufacture of tobacco products by 20.8%, in the manufacture of beverages by 11.9%, in the manufacture of furniture by 10.4%, in the printing and reproduction of recorded media by 7.7%.

Figure 3. Changes of Industrial Production Indices compared to the same month of the previous year (Working day adjusted)







Annex Table 1 Changes of Industrial Production Indices compared to the previous $month^{1,2}$

(Per cent)

Economic activities	NACE.BG -	2017							
Economic activities	2008	VI	VII	VIII	IX	X	XI		
Industry	B_TO_E36	-1.7	0.5	-0.3	0.2	-1.1	0.3		
Mining and quarrying	В	0.7	0.2	4.3	-0.9	-3.5	-3.3		
Mining of coal and lignite	B05	-4.5	-7.0	0.6	2.2	-2.7	-15.2		
Extraction of crude petroleum and natural gas	B06								
Mining of metal ores	B07	11.2	3.0	4.9	1.9	-2.2	-1.8		
Other mining and quarrying	B08	6.2	-10.8	2.1	5.6	1.6	10.2		
Mining support service activities	B09								
Manufacturing	C	-2.5	0.6	-0.5	0.7	0.1	0.5		
Manufacture of food products	C10	4.7	-3.2	-4.2	0.7	1.8	0.1		
Manufacture of beverages	C11	-3.4	4.1	-5.7	6.8	1.6	-7.5		
Manufacture of tobacco products	C12	-10.9	-20.3	23.5	-4.9	-6.3	-4.1		
Manufacture of textiles	C13	-2.8	-2.0	1.2	2.0	-1.6	5.2		
Manufacture of wearing apparel	C14	-0.1	-4.5	-1.2	3.6	-2.7	5.2		
Manufacture of leather and related products	C15	-5.6	-13.0	0.7	3.8	6.1	-0.5		
Manufacture of wood and of products of wood and cork, except furniture; manufacture of articles of straw and plaiting materials	C16	-4.4	-5.4	-2.5	2.8	-1.8	0.8		
Manufacture of paper and paper products	C17	-3.3	-2.3	4.1	-1.7	3.3	-0.4		
Printing and reproduction of recorded media	C18	-2.7	2.2	-4.9	-0.7	0.4	-1.2		
Manufacture of coke and refined petroleum products	C19								
Manufacture of chemicals and chemical products	C20	-4.6	12.0	6.1	-7.4	2.7	-0.6		
Manufacture of basic pharmaceutical products and pharmaceutical preparations	C21	6.1	-1.4	-1.1	-3.6	-6.8	14.6		
Manufacture of rubber and plastic products	C22	-2.3	-2.4	6.1	1.6	2.5	1.0		
Manufacture of other non-metallic mineral products	C23	-2.3	1.9	2.2	-0.3	2.0	0.3		
Manufacture of basic metals	C24	-2.6	-6.3	3.3	6.5	1.4	1.5		
Manufacture of fabricated metal products, except machinery and equipment	C25	-7.1	19.4	-11.9	-7.0	5.7	-5.7		
Manufacture of computer, electronic and optical products	C26	9.6	-2.3	4.1	-12.5	14.0	1.7		
Manufacture of electrical equipment	C27	-0.4	-4.4	1.4	5.3	1.2	-1.9		
Manufacture of machinery and equipment n.e.c.	C28	-10.0	3.0	-1.1	0.2	2.8	0.6		
Manufacture of motor vehicles, trailers and semi- trailers	C29	-5.2	4.7	-0.8	6.6	3.0	-2.3		
Manufacture of other transport equipment	C30	5.9	-8.5	0.1	11.1	-3.5	18.2		
Manufacture of furniture	C31	-4.3	-3.4	0.1	-2.3	-1.5	1.2		
Other manufacturing Repair and installation of machinery and equipment	C32 C33	3.6 -11.8	-7.6 22.9	12.4 -21.2	3.7 10.7	-9.6 -14.3	7.1 14.6		
Electricity, gas, steam and air conditioning supply	D	0.1	-1.0	-0.9	-1.1	-4.1	1.3		
Electricity, gas, steam and air conditioning supply supply	D35	0.1	-1.0	-0.9	-1.1 -1.1	- 4.1	1.3		

¹ Seasonally adjusted. ² '...' - Confidential data.





Table 2 Changes of Industrial Production Indices compared to the same month of the previous year 1,2

(Per cent)

Economic activities	NACE.BG -		2017							
Economic activities	2008	VI	VII	VIII	IX	X	XI			
Industry	B_TO_E36	3.3	4.6	4.1	3.4	2.9	1.7			
Mining and quarrying	В	7.8	3.9	13.0	8.0	4.4	-7.4			
Mining of coal and lignite	B05	29.8	7.2	14.5	15.3	0.0	-23.2			
Extraction of crude petroleum and natural gas	B06				••					
Mining of metal ores	B07	1.4	5.1	17.9	7.8	12.0	0.4			
Other mining and quarrying	B08	-2.7	-17.7	-17.9	-4.4	0.7	8.7			
Mining support service activities	B09	••			••					
Manufacturing	C	4.7	6.4	5.2	4.6	5.5	4.6			
Manufacture of food products	C10	8.6	3.7	-4.1	2.3	2.5	2.2			
Manufacture of beverages	C11	-8.9	-6.9	-13.0	-3.4	-2.0	-11.9			
Manufacture of tobacco products	C12	20.6	-26.4	3.8	9.6	-14.0	-20.8			
Manufacture of textiles	C13	-1.7	-0.8	1.4	0.4	-2.4	4.1			
Manufacture of wearing apparel	C14	-2.5	-10.5	-5.8	-6.3	-8.8	6.9			
Manufacture of leather and related products	C15	3.4	-15.1	-2.3	-11.9	-0.3	-5.4			
Manufacture of wood and of products of wood and cork, except furniture; manufacture of articles of straw and plaiting materials	C16	-2.1	-4.7	-9.6	-0.2	-5.6	-3.0			
Manufacture of paper and paper products	C17	-4.5	-5.3	-3.0	-2.6	0.9	-6.2			
Printing and reproduction of recorded media	C18	1.1	3.2	-1.6	-2.2	-5.0	-7.7			
Manufacture of coke and refined petroleum products	C19									
Manufacture of chemicals and chemical products	C20	12.0	8.9	15.6	10.1	7.0	13.2			
Manufacture of basic pharmaceutical products and pharmaceutical preparations	C21	16.4	19.5	22.6	11.8	-4.4	14.1			
Manufacture of rubber and plastic products	C22	7.0	4.2	11.5	14.0	13.4	10.7			
Manufacture of other non-metallic mineral products	C23	1.1	6.2	7.4	8.3	9.4	9.1			
Manufacture of basic metals	C24	46.3	-4.4	7.3	27.9	6.2	11.0			
Manufacture of fabricated metal products, except machinery and equipment	C25	-8.4	37.4	15.5	-9.1	18.6	-2.4			
Manufacture of computer, electronic and optical products	C26	26.0	18.6	24.7	4.2	10.8	15.6			
Manufacture of electrical equipment	C27	4.0	-1.5	1.0	8.1	10.1	5.3			
Manufacture of machinery and equipment n.e.c.	C28	11.6	12.3	15.8	18.4	16.9	9.3			
Manufacture of motor vehicles, trailers and semi- trailers	C29	-2.3	7.6	1.9	14.3	15.2	9.5			
Manufacture of other transport equipment	C30	16.8	0.0	-15.5	12.3	12.9	43.2			
Manufacture of furniture	C31	6.3	-3.9	0.7	-5.9	-8.6	-10.4			
Other manufacturing	C32	9.5	7.6	10.0	11.6	3.7	3.3			
Repair and installation of machinery and equipment	C33	5.2	24.5	3.7	-0.1	-7.9	9.8			
Electricity, gas, steam and air conditioning supply	D	-4.5	-1.4	-3.8	-3.6	-8.1	-4.6			
Electricity, gas, steam and air conditioning supply	D35	-4.5	-1.4	-3.8	-3.6	-8.1	-4.6			

¹ Working day adjusted. ² '...' - Confidential data.





Table 3 Industrial Production Indices 1 (Seasonally adjusted, 2010 = 100)

NA CE DC	201	6	(Seasonany aujusteu, 2010 – 100) 2017											
NACE.BG - 2008	XI	XII	I	II	III	IV	v	VI	VII	VIII	IX	X	XI	
B_TO_E36	114.1	116.0	112.4	116.7	117.8	117.0	119.9	117.8	118.3	118.0	118.3	116.9	117.2	
В	104.5	104.0	103.7	109.0	102.6	99.7	103.6	104.4	104.6	109.1	108.1	104.4	100.9	
B05	118.0	104.5	101.4	121.6	111.7	108.3	120.2	114.8	106.7	107.4	109.8	106.8	90.5	
B06														
B07	108.7	105.2	96.8	100.7	101.4	94.6	92.9	103.3	106.4	111.6	113.7	111.2	109.2	
B08	100.1	94.0	89.6	106.3	93.7	93.6	93.2	98.9	88.2	90.0	95.0	96.5	106.3	
B09														
C	120.3	122.8	116.7	124.1	127.3	125.8	128.7	125.5	126.3	125.6	126.5	126.6	127.2	
C10	92.1	89.9	88.3	93.8	92.5	88.9	94.6	99.0	95.8	91.9	92.5	94.2	94.3	
C11	105.0	102.7	91.0	102.5	102.4	98.3	99.0	95.6	99.6	93.9	100.3	101.9	94.2	
C12	78.4	81.0	78.3	79.4	79.0	83.1	87.2	77.7	62.0	76.5	72.7	68.2	65.4	
C13	108.9	101.3	98.7	114.6	108.6	111.1	111.7	108.6	106.4	107.7	109.8	108.1	113.6	
C14	90.2	94.5	94.0	97.8	100.4	93.6	95.5	95.4	91.2	90.1	93.3	90.8	95.5	
C15	75.1	69.8	71.6	70.8	77.3	74.0	78.1	73.7	64.1	64.6	67.0	71.1	70.8	
C16	84.4	85.5	88.3	97.0	89.2	92.0	91.9	87.8	83.1	81.0	83.3	81.7	82.4	
C17	138.8	129.0	131.3	132.0	129.8	122.9	130.5	126.1	123.2	128.3	126.1	130.2	129.8	
C18	122.0	114.1	117.7	119.1	126.2	115.7	122.0	118.7	121.4	115.5	114.6	115.0	113.6	
C19														
C20	117.9	111.7	114.2	125.6	121.1	127.6	124.5	118.8	133.1	141.2	130.7	134.3	133.5	
C21	148.7	141.4	151.8	145.5	151.5	136.3	156.8	166.4	164.1	162.3	156.5	145.8	167.1	
C22	154.1	148.0	148.9	154.9	162.2	155.6	159.7	156.0	152.3	161.6	164.1	168.2	169.9	
C23	120.4	121.4	117.0	128.8	129.3	129.4	128.2	125.3	127.7	130.5	130.1	132.7	133.1	
C24	105.7	108.1	105.5	113.0	115.9	110.5	114.0	111.1	104.0	107.4	114.4	115.9	117.7	
C25	168.4	190.3	124.8	169.2	177.4	208.8	184.5	171.3	204.6	180.3	167.8	177.4	167.2	
C26	171.7	158.7	196.2	179.3	203.1	189.6	174.9	191.6	187.2	194.9	170.6	194.6	197.9	
C27	148.1	144.6	142.9	145.0	149.0	143.8	154.9	154.3	147.5	149.6	157.6	159.5	156.4	
C28	156.2	158.0	146.9	157.9	159.7	163.0	180.9	162.8	167.6	165.8	166.0	170.7	171.6	
C29	176.5	179.5	181.4	180.9	185.9	177.2	183.1	173.6	181.8	180.2	192.2	198.0	193.4	
C30	81.3	83.1	98.8	86.3	83.9	80.1	87.9	93.1	85.1	85.2	94.6	91.3	107.9	
C31	138.6	130.4	122.3	130.6	136.9	136.8	139.0	133.0	128.5	128.6	125.6	123.8	125.2	
C32	230.6	237.7	268.8	245.6	232.2	241.0	219.3	227.2	210.0	236.1	244.8	221.2	236.9	
C33	84.3	89.0	78.5	86.1	85.4	88.3	99.7	87.9	108.1	85.1	94.2	80.8	92.5	
D	100.7	102.5	111.4	102.8	96.9	100.5	102.6	102.7	101.7	100.8	99.7	95.6	96.8	
D35	100.7	102.5	111.4	102.8	96.9	100.5	102.6	102.7	101.7	100.8	99.7	95.6	96.8	

¹ '..' - Confidential data.





Table 4

Industrial Production Indices¹ (Working day adjusted, 2010 = 100)

NA GE 5 G	2014	2015	201	16	2017										
NACE.BG - 2008	2014 XI	XI	XI	XII	I	п	III	IV	V	VI	VII	VIII	IX	X	XI
B_TO_E36	115.6	118.1	122.4	122.5	106.8	111.1		113.0	114.3	119.7	122.0	113.7	118.0	121.1	124.5
В	107.8	108.6	117.1	114.4		105.2	98.8	92.0	96.1	99.9	102.7	108.1	113.0	116.6	108.3
B05	115.4	117.6	135.9	127.0		123.3	97.9	90.0	103.2	91.3	97.8	103.2	116.2	131.1	104.4
B06															
B07	102.5	98.0	108.7	105.2	96.8	100.7	101.4	94.6	92.9	103.3	106.4	111.6	113.7	111.2	109.2
B08	131.5	121.9	112.2	97.1	52.1	79.5	83.7	92.4	96.6	110.5	99.8	100.6	104.7	113.4	122.0
B09															
C	117.6	124.0	129.0	122.9	100.1	112.8	129.2	124.7	127.9	133.5	134.8	121.6	128.9	133.3	134.9
C10	99.3	96.5	99.0	94.0	74.0	81.2	90.8	85.3	92.6	101.9	97.3	94.8	99.7	104.0	101.2
C11	81.4	89.2	94.9	106.6	54.9	71.8	96.8	101.4	105.9	115.3	128.0	117.8	108.6	91.6	83.6
C12	107.4	98.3	79.3	89.8	60.6	63.3	85.5	77.0	87.3	83.4	72.1	75.0	71.9	64.7	62.8
C13	109.3	114.0	113.6	87.7	82.8	112.4	121.3	122.8	128.4	120.8	110.9	85.2	105.6	110.3	118.2
C14	94.1	98.3	87.3	95.1	98.0	95.1	96.8	85.4	86.7	105.0	105.4	85.7	92.7	90.8	93.4
C15	93.1	71.8	77.4	64.2	73.2	68.2	77.5	65.3	65.5	76.3	75.8	62.3	73.5	74.5	73.3
C16	101.8	112.6	93.9	79.6	67.7	83.5	87.8	90.4	91.2	96.2	91.7	81.6	87.7	92.3	91.2
C17	116.2	134.7	138.7	121.7	122.9	125.4	135.4	124.1	133.9	132.9	127.3	127.1	126.5	130.9	130.1
C18	119.9	149.0	140.0	126.5	103.5	109.9	127.4	110.3	117.3	119.5	120.6	107.6	113.5	122.6	129.3
C19															
C20	112.1	103.8	121.5	108.9	105.5	117.9		131.9	124.7	122.9	135.4	135.2	131.2	133.8	137.5
C21	141.9	155.2	155.8	144.7	142.6	148.8		135.5	153.5	178.1	158.0	144.7	153.2	151.1	177.8
C22	128.9	137.6	159.6	127.3		143.1		157.5	161.0	168.4	160.8	159.6	168.8	183.2	176.7
C23	125.0	143.0	132.5	109.2	77.1	104.4		133.6	140.1		138.6	140.4	140.1	149.3	144.5
C24	97.6	97.9	112.8	90.9	102.3	107.4		109.8	113.3		109.5	96.2	117.0	123.0	125.2
C25	134.6	166.0	185.1	221.2	97.2	149.6		207.1	174.9	182.1	213.9	174.3	172.1	180.6	180.5
C26	140.9	154.0	182.8	171.4	181.5	165.0		187.6	173.0	201.9	190.9	171.2	164.7	203.8	211.3
C27	141.6	161.8	162.0	129.0		141.3			152.6	164.3		131.3 148.7	160.5	176.8	170.6
C28 C29	165.9 162.5	143.3 174.2	167.9 189.3	152.2 161.3	128.9 177.7	180.2		163.3 177.0	185.7	176.1 177.5	181.4	148.7	164.1 194.0	174.8 216.4	183.5 207.4
C29	76.8	97.7	73.6	85.0	81.1	78.2		84.3	103.6	100.3	84.2	72.2	87.8	85.0	105.3
C30	135.8	141.6	155.3	131.9	102.9	115.4		134.0	135.9	134.4		128.2	130.9	136.1	139.2
C32	156.5	196.7	242.4	205.0	237.5	211.0		232.3	216.5	256.9	207.2	242.0	260.0	251.5	250.3
C32	122.3	114.7	99.4	121.0	55.5	72.1	82.9	78.3	94.7	87.9	111.9	82.6	99.9	84.9	109.2
D	116.3	108.2	108.6	128.9		112.9	105.0	90.2	83.1	88.4	93.5	91.5	87.1	88.3	103.7
D35	116.3	108.2		128.9	134.8		105.0	90.2	83.1	88.4	93.5	91.5	87.1	88.3	103.7
233	110.5	100.2	100.0	120.7	154.0	112.7	105.0	70.2	03.1	JU7	,5.5	71.5	07.1	00.5	103.7

^{1 &#}x27;..' - Confidential data.