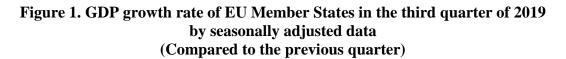


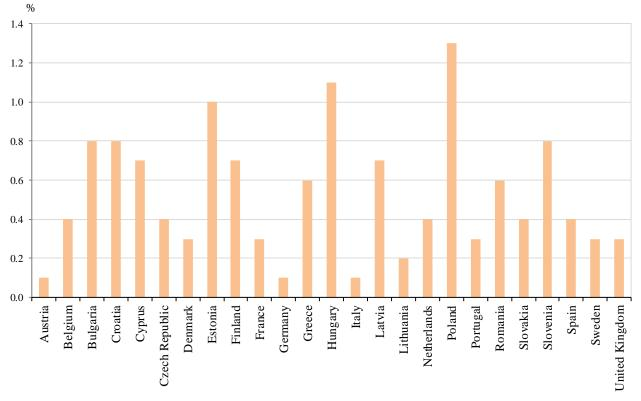
www.nsi.bg

BULGARIA AND EU: GROSS DOMESTIC PRODUCT, THIRD QUARTER OF 2019 (PRELIMINARY ESTIMATES)

Gross Domestic Product (GDP) in the third quarter of 2019 increased by 0.3% in the EU-28 compared to the previous quarter by seasonally adjusted data. For the same period, GDP in Bulgaria increased by 0.8% (Table 1 of the Annex).

Compared to the previous quarter, in the third quarter of 2019, Poland recorded the highest economic growth - 1.3%, Hungary - 1.1%, Estonia - 1.0%, Bulgaria, Slovenia and Croatia - 0.8% each.





Source: Eurostat.

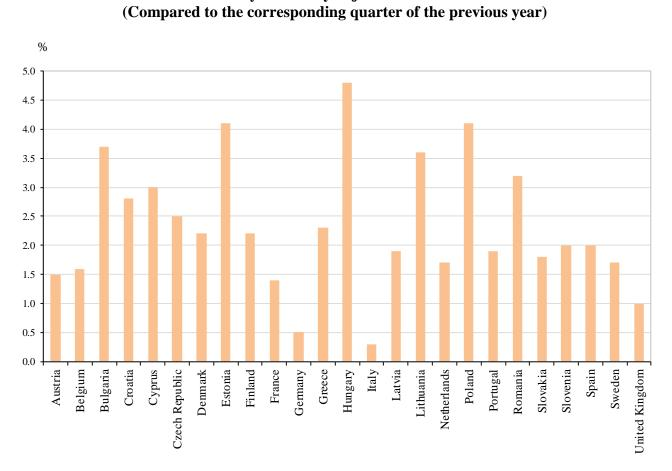


www.nsi.bg

Compared to the same quarter of the previous year, seasonally adjusted data showed an increase of GDP in the EU-28 by 1.4% and in Bulgaria - by 3.7%.

In the third quarter of 2019, compared to the same quarter of the previous year, the highest economic growth is observed in Hungary - 4.8%, Estonia and Poland - 4.1% each, Bulgaria - 3.7% and Lithuania - 3.6%.

Figure 2. GDP growth rate of EU Member States in the third quarter of 2019 by seasonally adjusted data



Source: Eurostat.



www.nsi.bg

ANNEX

Table 1

Growth rates of GDP in volume (based on seasonally adjusted data)

(Per cent)

	Percentage change compared with the previous quarter				Percentage change compared with the same quarter of the previous year			
	IV 2018	I 2019	II 2019	III 2019	IV 2018	I 2019	II 2019	III 2019
EU-28	0.4	0.5	0.2	0.3	1.5	1.7	1.4	1.4
Member States								
Austria	0.7	0.5	0.1	0.1	2.2	1.9	1.7	1.5
Belgium	0.8	0.0	0.3	0.4	1.5	1.3	1.3	1.6
Bulgaria	0.9	1.1	0.9	0.8	3.4	3.9	3.8	3.7
Germany	0.2	0.5	-0.2	0.1	0.6	1.0	0.3	0.5
Greece	0.0	0.4	1.3	0.6	1.6	1.4	2.8	2.3
Denmark	0.8	0.0	1.1	0.3	3.0	1.8	2.5	2.2
Estonia	1.2	1.0	0.8	1.0	5.0	4.7	4.2	4.1
Ireland	0.5	2.7	0.7		3.8	7.2	6.0	
Spain	0.6	0.5	0.4	0.4	2.1	2.2	2.0	2.0
Italy	0.1	0.1	0.1	0.1	-0.1	0.0	0.1	0.3
Cyprus	0.2	1.4	0.7	0.7	3.5	3.3	3.1	3.0
Latvia	0.7	-0.3	0.8	0.7	5.3	3.1	2.5	1.9
Lithuania	1.3	1.2	0.9	0.2	3.8	4.3	4.0	3.6
Luxembourg	0.0	1.1	2.2		1.2	1.0	3.7	
Malta	-0.1	0.0	1.3		7.1	5.2	4.0	
Netherlands	0.5	0.4	0.4	0.4	2.0	1.9	1.6	1.7
United Kingdom	0.3	0.6	-0.2	0.3	1.5	2.1	1.3	1.0
Poland	0.4	1.5	0.8	1.3	4.5	4.7	4.1	4.1
Portugal	0.4	0.6	0.6	0.3	2.0	2.1	1.9	1.9
Romania	0.8	1.0	0.8	0.6	4.1	4.9	4.3	3.2
Slovakia	0.5	0.6	0.3	0.4	3.6	3.3	2.4	1.8
Slovenia	0.6	0.6	0.0	0.8	3.2	3.5	2.3	2.0
Hungary	1.1	1.4	1.1	1.1	5.1	5.2	5.2	4.8
Finland	0.0	0.6	0.8	0.7	0.5	0.6	1.4	2.2
France	0.4	0.3	0.3	0.3	1.2	1.3	1.4	1.4
Croatia	0.3	1.2	0.5	0.8	2.5	4.0	2.4	2.8
Czech Republic	0.9	0.6	0.6	0.4	2.7	2.7	2.7	2.5
Sweden	1.2	0.0	0.2	0.3	2.1	1.4	1.0	1.7
Other countries	1				1			
Iceland	2.1	-2.7	3.1	-0.7	3.0	-0.1	1.4	1.7
Norway	0.4	-0.1	0.2	0.0	1.6	1.2	1.2	0.6
Switzerland	-0.1	0.4	0.3	0.4	1.5	0.8	0.3	1.0
United States	0.3	0.8	0.5	0.5	2.5	2.7	2.3	2.1

Source: Eurostat.