



EMPLOYEES UNDER LABOUR CONTRACT AND AVERAGE WAGES AND SALARIES, SECOND QUARTER OF 2013

According to the preliminary data of the National Statistical Institute at the end of June 2013 the number of employees under labour contract increased by 74.9 thousands or 3.4% as compared to the end of March 2013 and reached 2.31 million. The highest increase was observed in seasonal economic activities "Accommodation and food service activities" - 52.9%, "Arts, entertainment and recreation" - 13.6% and "Agriculture, forestry and fishing" - 10.5%. A decrease of employees was recorded in "Education" - 2.0% and "Administrative and support service activities" - 0.4%.

In the structure of employees by economic activities the biggest relative share of employees was in "Manufacturing" - 21.3% and "Wholesale and retail trade; repair of motor vehicles and motorcycles" - 16.7%.

At the end of June 2013 as compared to June 2012 the number of employees under labour contract declined by 13.3 thousands or 0.6%. The highest decrease in absolute figures was observed in economic activities "Manufacturing" - 15.6 thousands and "Wholesale and retail trade; repair of motor vehicles and motorcycles" - 8.7 thousands. In percentages the highest decrease was in "Other service activities" - 7.8% and "Construction" - by 4.9%.

The average monthly wages and salaries of the employees under labour contract in April was 809 Levs, in May - 799 Levs and in June 2013 - 789 Levs.

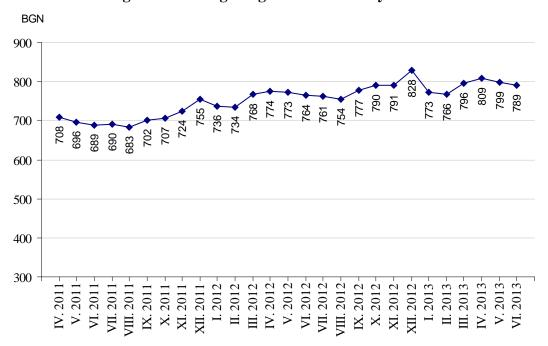


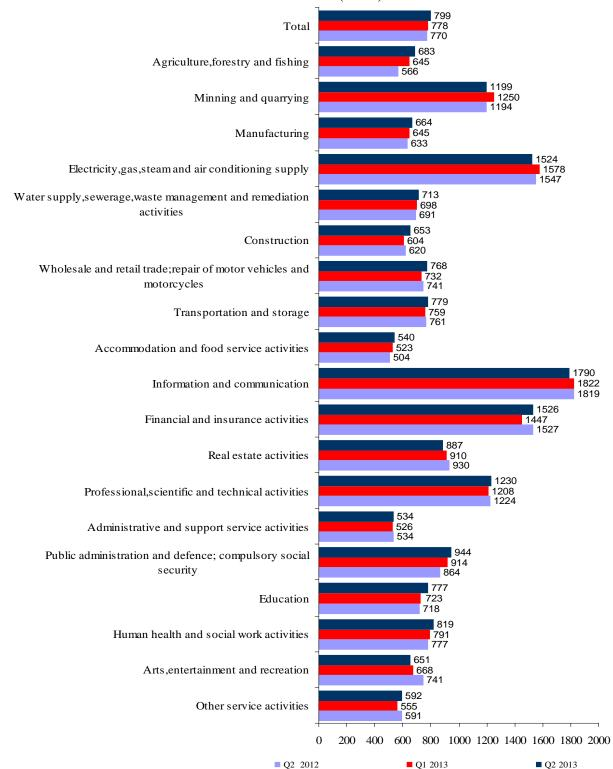
Figure 1. Average wages and salaries by months





In the second quarter of 2013 in comparison with the first quarter of 2013 the average monthly wages and salaries increased by 2.7% getting 799 Levs. The highest increase in wages and salaries was reported in "Construction - 8.1% and "Education" - 7.5%.

Figure 2. Average monthly wages and salaries of the employees under labour contract by economic activities (BGN)







Compared to the second quarter of 2012 the average monthly wages and salaries in the second quarter of 2013 rose by 3.8%. The highest growth rates were recorded in economic activities: "Agriculture, forestry and fishing" - 20.7%, "Public administration and defence; compulsory social security" - 9.3% and "Education" - 8.2%.

The economic activities with the highest wages and salaries in the second quarter of 2013 were:

- ➤ "Information and communication" 1 790 Levs
- ➤ "Financial and insurance activities" 1 526 Levs
- ➤ "Electricity, gas, steam and air conditioning supply" 1 524 Levs.

The lowest wages and salaries were recorded in:

- ➤ "Administrative and support service activities" 534 Levs
- ➤ "Accommodation and food service activities" 540 Levs
- > "Other services activities" 592 Levs.

In comparison with a year earlier the average monthly wages and salaries in public sector grew by 5.1%, while in private sector - by 3.1%.

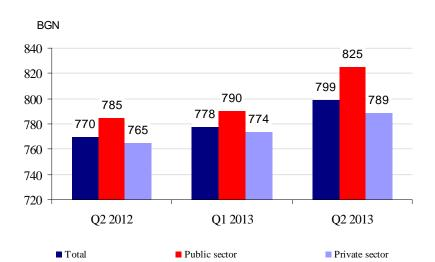


Figure 3. Average monthly wages and salaries





Methodological notes

The source of information is the Quarterly Survey on employees, hours worked, wages and salaries, and other expenditures paid by the employer. It is sample survey which main purpose is to make a study of the current state and dynamics of some main aspects of labour market. The sample used for the survey is a stratified random sample without replacement. Stratification criteria used include: economic activity (NACE rev.2), size of the enterprise (according to the number of employees) and regional breakdown (28 districts, NUTS3).

More methodological information on the quarterly survey and data could be found on NSI official web page - http://www.nsi.bg/otrasalen.php?otr=51.





 $Table\ 1$ Employees under labour contract at the end of the month by economic activities in 2013^1

Annex

(Numbers)

T	2013		
Economic activity	April	May	June
Total	2248925	2280139	2305513
Agriculture, forestry and fishing	69916	71916	73517
Mining and quarrying	24589	24613	24764
Manufacturing Electricity, gas, steam and air conditioning supply	488675 30521	489275 30564	490759 30681
Water supply, sewerage, waste management and remediation activities	37143	37277	37263
Construction Wholesale and retail trade; repair of motor vehicles and	129595	130306	130939
motorcycles Transportation and storage	383030 133736	384599 134219	385648 135167
Accommodation and food service activities	106305	128560	148078
Information and communication Financial and insurance activities	67647 55900	67620 56070	67629 56273
Real estate activities	23241	23426	23790
Professional, scientific and technical activities Administrative and support service activities	72210 133366	72036 134126	72005 133994
Public administration and defence; compulsory social security	116061	116390	116482
Education	168593	167755	165235
Human health and social work activities	138239	138862	139547
Arts, entertainment and recreation Other service activities	34003 36155	36079 36446	37242 36500

¹Preliminary data.





 $\begin{array}{c} \text{Table 2} \\ \text{Average monthly wages and salaries of the employees under labour contract by economic} \\ \text{activities in 2013}^1 \end{array}$

(BGN)

Economic activity	2013			
	April	May	June	
Total	809	799	789	
Agriculture, forestry and fishing	683	654	712	
Mining and quarrying	1078	1156	1361	
Manufacturing	653	665	672	
Electricity, gas, steam and air conditioning supply	1535	1548	1489	
Water supply, sewerage, waste management and remediation				
activities	702	731	707	
Construction	647	654	657	
Wholesale and retail trade; repair of motor vehicles and motorcycles	775	770	758	
Transportation and storage	767	812	759	
Accommodation and food service activities	522	562	534	
Information and communication	1764	1796	1810	
Financial and insurance activities	1698	1400	1481	
Real estate activities	909	887	865	
Professional, scientific and technical activities	1235	1219	1237	
Administrative and support service activities	527	546	530	
Public administration and defence; compulsory social security	1087	880	867	
Education	772	810	747	
Human health and social work activities	825	827	804	
Arts, entertainment and recreation	676	662	618	
Other service activities	605	588	582	

¹Preliminary data.